GV-500 SERIES

High Speed Vertical CNC Turning Centers



GV-500 Series Construction Turre

HIGH SPEED VERTICAL CNC TURNING CENTERS

Packed with the latest machine tools technology and high precision turning capabilities, the GOODWAY GV-500 series high speed vertical CNC turning center combines a super rigidity structure and precision linear guideways with a servo indexing turret and powerful spindle (max. torque up to 883 N-m). These series features a compact machine size with heavy duty turning capabilities. In addition to the GV-500 series, the GV-500X series twin spindles & turrets equipped with loading & unloading systems can complete disk-shape work-pieces that need multi-processing in one single setup which saves a great amount of time and increases production efficiency to meet your needs of today and tomorrow.

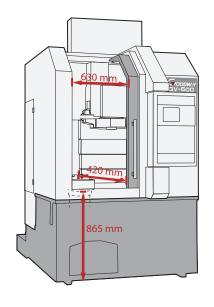




 Fully enclosed splashguard keep chips and coolant contained for a safe clean working environment.

(GV-500 model shown with optional accessories.)

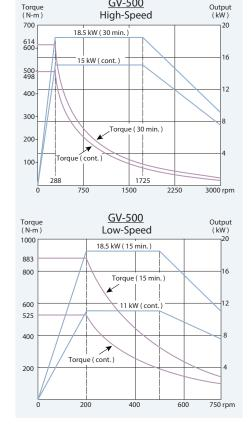
- ► The low center of gravity design with 90 degree rotatable control panel provides easy access to load & unload parts and a user friendly operating interface.
- ► Compact machine size (3.3m²) equipped with rear discharge chip conveyor increases factory space usage while providing you with a convenient conveyor system planning.







The wide-range FANUC α P30/6000i motor driven spindle system can generate twice the torque output of standard motors.

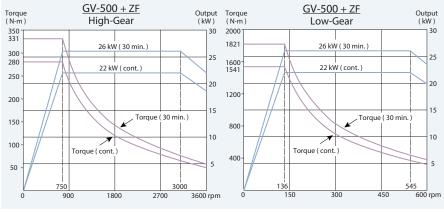


GV-500

Opitonal ZF Gear Box Output

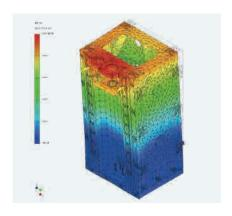
Optional German made oil bath gear box is also available, providing maximum torque of 1,821 N-m.






GV-500 Series Construction Turret

SUPER RIGID CONSTRUCTION



- ▶ By using Finite Element Analysis (FEA), optimal reinforced ribbings are directly casted into the one-piece bed and column structure. Mechanical rigidity has been increased by 30% when compared to conventional designs. The GV-500 series is capable of performing heavy-duty turning and maintain long-term high-precision accuracy. More rigidity also means extended tool life.
- Built to withstand years and years of rigorous high production turning, the heavily ribbed, one-piece thermally balanced bed and column are of "Meehanite" casting.
- ► The high precision linear guideways provide maximum precision, rapid movement and low-wear advantages.
- The servo motor of each axis feed system uses FANUC α i series components to ensure peak machining performance and accuracy.
- ► The auto lubrication system uses an pressure relief lubrication device and copper oil pipe, providing slide ways, ball screws and other major components abundant lubricant.
- Extra wide slant surface chip disposal design allows easy chip removal, preventing the heat from influencing machining accuracy.





(The main structure of the GV-500 series.)

Contact surfaces of all slides, spindle, turret, and ball screws bearing housings with the machine bed and column are precision hand scraped to provide maximum assembly accuracy, structural rigidity, and load distribution.

Standard Turret

- ► The super heavy-duty servo indexing turret features the latest non-lifting turret disk technology, achieving 0.2 second indexing for adjacent stations and 0.5 second for stations at the opposite end of the disk.
- ► The Japanese super high precision curvic couplings accurately position the turret disk and 3,620 Kg (7,240 lbs.) of clamping force ensures abundant turret rigidity for all cutting conditions.
- ► The curvic couplings features auto-centering, auto-cleaning and a large size tooth flank which are superior to traditional curvic couplings and are greatly used in our products.



Optional Live Tooling Turret

- ▶ Live tooling turret and C-axis control capabilities on the GV-500 series allows the machine to perform multi-tasks on a work-piece, such as turning, milling, drilling and tapping. This eliminates manpower and cycle time, while reducing accuracy lost, which will occur if the part is moved from machine to machine.
- Each station of the live tooling turret can be equipped with live tooling (live tooling tools rotate in working position only) and features a non-lifting turret disk.
- Goodway's live tooling turret utilizes advanced servo indexing technology to achieve 0.2 second indexing for adjacent stations and 0.5 second for stations at the opposite end of the disk.

Optional Dual-Face Turning Holder

The Goodway dual-face turning holder allows both sides of a work-piece to be machined at the same time while ensuring parallel precision of the surface, which is applicable for disk brakes or automotive related components.

- ► The cutting time is 50% shorter than when using regular tools.
- ► The servo motor driven dual face tool holder provides more flexibility to various working conditions, overcoming hydraulic driven disadvantages, thus, saving tool adjustment time and increasing production efficiency.





3

4

GV-500 Series Construction Turret

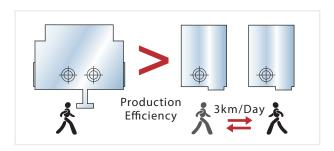
TWIN SPINDLES & TURRETS VERTICAL TURNING CENTER




- ► The twin spindles & turrets vertical turning center is based on a "combining two operating process into one "concept.

 Therefore, the 1st spindle and 2nd spindle can work independently on two different work-pieces or work on the 1st and 2nd process of one work-piece, efficiently lowering the demand on manpower and increasing factory space usage.
- ▶ The GV-500X series can be equipped with optional load & unloading systems and work-piece flipping device are also available. From bar feeding, processing, flipping, processing and discharging, can all be completed at once which saves manually flipping time and reduces setting error and increases production efficiency.
- ► Work-piece flipping device : Max. work-piece diameter Ø 430 mm

 Max. work-piece weight 40 Kg



► The GV-500X series combines two work process into one to reduce operating time (when working on two machines) and increase production efficiency.














▶ When the detection gate on the bar feeding conveyor detects a work-piece passing through, it will close immediately to prevent another work-piece from entering the back rail, providing high reliability and safety.

The flipping device uses a pneumatic clamping and hydraulic rotating mechanic design which features high speed and heavy duty advantages.



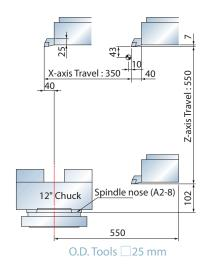
► The 3-jaw clamping device on the turret uses triangulation support to ensure the work-piece to accurately adjust to the center of the spindle while ensuring turning accuracy.



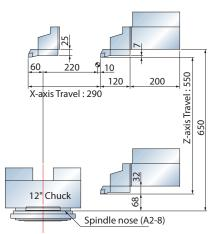
GENERAL DIMENSION

Work Range

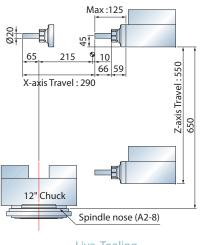
【 Standard 8 / 12-Stations Turret 】



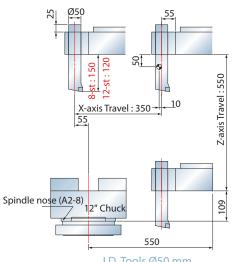
【 Optional 12-stations Live Tooling Turret 】



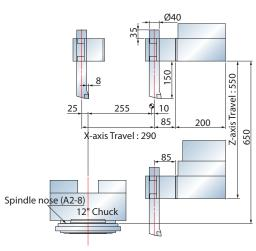
O.D. Tools 25 mm



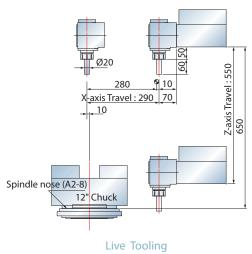
Live Tooling



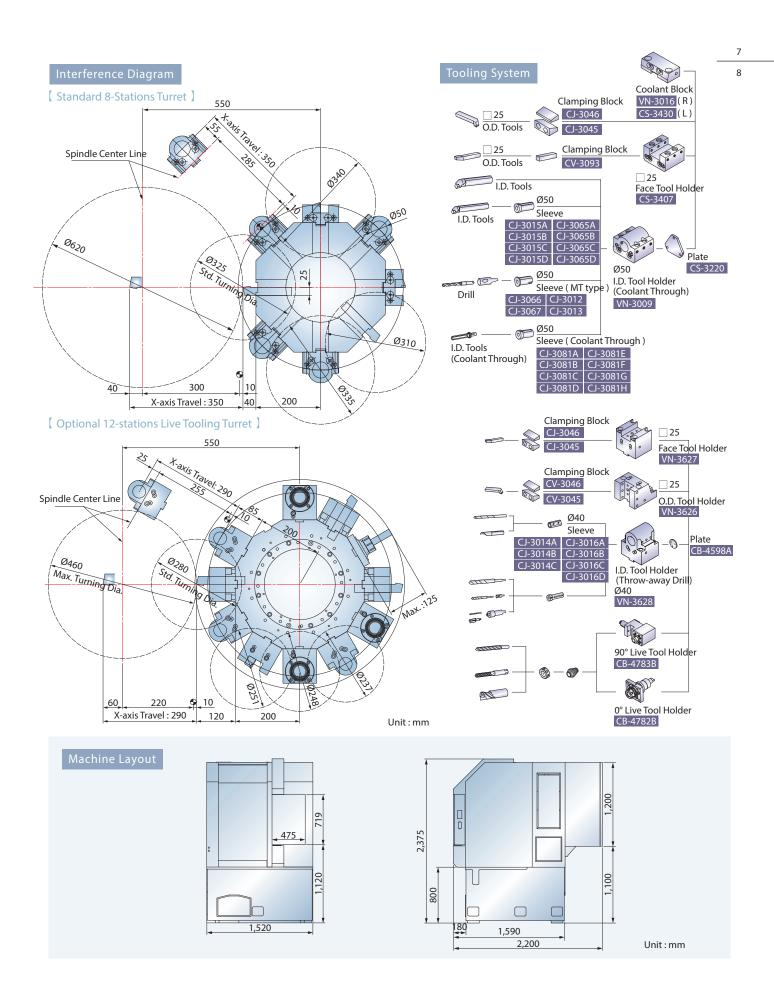
I.D. Tools Ø50 mm



I.D Tools Ø40 mm



Unit: mm



GV-500 Series Construction Turre

FEATURES

S: Standard O: Option -: Not available C: Contact	Goodway	GN-500	GN-500X
SPINDLE		30	94
Main spindle configuration	Two-speed	S	S
ZF gear box		0	0
Rigid tapping		S	S
Cs-axis & disk brake for main spino	dle	0	0
WORK HOLDING			
Solid 3-jaws chuck &	12"	S	S
hydraulic solid cylinder for chuck	15"	0	0
Manual chuck		0	0
Hard jaws	1 set	0	0
Soft jaws	1 set	S	S
Special work holding chuck		С	С
	Single	S	S
Foot switch for chuck operation	Double	0	0
TURRET			
8-station turret		S	S
12-station turret		0	0
12-station live tooling turret		0	0
Tool holder & sleeve package		S	S
Dual-Face Turning Holder		0	0
Live tooling tool holders		0	0
MEASUREMENT			
Tool presetter		0	0
COOLANT			
Coolant pump	5 Kg/cm ²	S	S
High-pressure coolant system	20 Kg/cm ²	0	0
Roll-out coolant tank		S	S
Oil skimmer		0	0
Coolant level switch		0	0
Coolant intercooler system		0	0
		U	0
Chip conveyor with auto timer			^
Chip cart with coalant drain	Door die shawe	0	0
Chip cart with coolant drain Coolant gun	Rear discharge	0	0
Oil mist collector		0	0
AUTOMATIC OPERATION SI	IDDOPT	0	0
	DEFUKI		0
Automatic land 8 unleading system		0	0
Automatic load & unloading syste	em 	-	0
Parts flipping device			0
SAFETY		_	_
Fully enclosed guarding		S	S
Door interlock (incl. Mechanical I		S	S
Impact resistant viewing window	, 	S	S
Chuck cylinder check valve		S	S
Low hydraulic pressure detection	switch	0	0
Over travel (soft limit)		S	S
Load monitoring function		S	S

OTHERS		GN-500	A-500x
Tri-color machine status ligh		S	S
Work light		S	S
	Heat exchanger	S	S
Electrical cabinet	A/C cooling system	0	0
Complete hydraulic system	7,4 C cooming system	S	S
Advanced auto lubrication	svstem	S	S
Emergency maintenance el		S	S
Operation & maintenance n		S	S
S: Standard O: O -: Not available C: Co	ption ontact Goodway	Oitio	w ₁ .
FANUC CONTROL FUNC	CTIONS	3	٠.
DMCt	Oi-TD PMC : 25n sec/step		_
PMC system	31i PMC : 25n sec/step	_	S
Dienlay	8.4" color LCD	S	_
Display	10.4" color LCD	0	S
Graphic function	Standard	S	S
	Dynamic	0	0
Full keypad	Small - 44 key	S	_
гин кеурай	Large - 56 key	O*1	S
	512 K bytes	S	_
	1M bytes	_	S
Part program storage length	2M bytes	_	0
	4M bytes	_	0
	8M bytes	_	0
	400	S	_
Registerable programs	1,000	_	S
	4,000		0
	64	S	_
	99	0	S
Tool offset pairs	400	<u> </u>	0
1001 offset pairs	pairs 499 –	0	
	999		0
	2000	_	0
Servo HRV Control	HRV2 (3)	S	S
Conversational programming	Manual Guide Oi	S	<u>-</u>
	Manual Guide i	O*1	S
Servo motors	αί	S	S
Spindle motors	αi	S	S
Run hour & parts counter		S	S
Auto power off function		S	S
Custom macro B		S	S
RS-232 port		S	S
Memory card input / output		S	S
Ethernet (10 BASE)		S	S
Fast ethernet (100 BASE)		0	0
Specifications are subject to c	•		

*1 10.4" LCD option needed.

MACHINE SPECIFICATIONS

10

CAPACITY	GV-500
Max. swing diameter	Ø 650 mm
Swing over saddle	Ø 520 mm
Max. turning diameter	Ø 620 mm
Std. turning diameter	Ø 325 mm
Max. turning height	520 mm
Hydraulic chuck size	12" (Opt. 15")
SPINDLE	
Spindle bearing diameter	Ø 130 mm
Spindle nose	A2-8
Motor output (Cont. / 30 min.)	L : 11 / 18.5 kW ; H : 15 / 18.5 kW
Motor full output speed	L:400 rpm; H:575 rpm
Spindle drive system	Belt
Spindle speed range	3,000 rpm
Spindle full output speed	L:200 rpm; H:288 rpm
Spindle torque (Cont. / 30 min.)	L:525 / 883 N-m; H:498 / 614 N-m
X & Z AXES	
Max. X-axis travel	350 mm
Max. Z-axis travel	550 mm
X / Z axes rapids	20 m/min.
Slide way type	Linear guide way
Feed rates	5 m/min.
X-axis servo motor	1.6 kW
Z-axis servo motor	3.0 kW
X-axis ball screw Ø / pitch	Ø 32 / 8 mm
Z-axis ball screw Ø / pitch	Ø 40 / 8 mm
X / Z axes thrust	644 / 958 Kgf
TURRET	077 / 220 Ngi
Stations	8 (Opt. 12)
Indexing drive	Servo motor
Indexing grive	0.2 sec. (Adjacent)
O.D. tool / I.D. tool shank size	0.2 sec. (Adjacent) ☐ 25 (Opt. ☐ 32) mm / Ø 50 mm
LIVE TOOLING TURRET (OPTIONA Stations	12
Live tooling drive motor	4.5 kW
Live tooling torque	22 N-m (Intermittent) AC Servo motor
Index speed	0.2 sec. Adjacent / 0.5 sec. 180 degree (Single step)
O.D. tool / I.D. tool shank size	□ 25 mm / Ø 40 mm
Live tooling shank size	ER 32
Live tooling RPM range	40 ~ 4,000 rpm
GENERAL	
Control	FANUC Oi-TD
Voltage / Power requirement	AC 220 V / 40 KVA
Hydraulic / Coolant tank capacity	50 / 250 L
Coolant pump / pressure	Cutting Coolant: 0.48 kW / 10 Kg/cm ² ; Washing Coolant: 0.76 kW / 5 Kg/cm ²
Machine weight	GV-500 : 5,500 Kg GV-500X : 11,000 Kg
Dimensions (L×W×H)	GV-500 : 1,520 x 2,200 x 2,375 mm GV-500X : 3,100 x 2,200 x 2,375 mm





GOODWAY MACHINE CORP.

HEADQUARTERS

No.13, 5[™] Road, Taichung Industrial Park, Taichung City, 407, Taiwan, R.O.C. E-mail: goodway@goodwaycnc.com

CENTRAL TAIWAN SCIENCE PARK BRANCH

No. 38, Keyuan Road, Central Taiwan Science Park. Taichung, Taichung City, 407, Taiwan, R.O.C.

TEL:+886-4-2463-6000 FAX:+886-4-2463-9600

GOODWAY MACHINE (WUJIANG) CO.,LTD

No. 4888, East Lake Taihu Avenue, Wujiang Economic and Technological Development Zone, Jiangsu, China

Sales Hotline: +86-512-8286-8068 Service Hotline: +86-512-8286-8066

FAX: +86-512-8286-8620

E-mail: goodway.wj@goodwaycnc.com