

## Vertical Machine Center VM Series



#### **Neway Vertical Machine Center**

Neway's diverse VMC models meet the world class processing needs of different industries. The uniqueness of many of their zero-defect manufacturing process has won the trust and praise of many repeat customers worldwide.

- Finite Element Analysis designed castings provide high rigidity, the solid base and extremely rigid column ensure the stability of machine while processing parts; praise of many repeat customers worldwide.
- Large span, widened and hardened thick guide way mounting surface guarantee the excellent machine accuracy over the long term;
- The three-axis ball screw adopt a pre-tensioned process to ensure good positioning and repeatability accuracy while eliminating backlash;
- The whole series VMC provides a convenient one-button reset function for more convenient problem solving like tool magazine recovery. Some models adopt the rapid tool change system, which greatly reduces the tool change time;
- Some series have four guideways on the Y-axis, which have larger loading capacity. It can be equipped with a gearbox to improve the cutting torque at lower rpm;
- Vibration test and dynamic balance control tests minimize harmonics while ensuring assembly accuracy and motion performance. This improves the parts surface finishing and extends the working life of the machine.

#### **CONTENTS**


- 01-08 Neway VMC features
- 09-14 High-efficiency vertical machining center
- 15-20 High-speed direct drive spindle vertical machining center
- 21-26 Heavy-duty vertical machine center
- 26-30 Portal vertical machining center
- 31-34 5-axis vertical machining center
- 35-36 Smart control system
- 37 Manufacturing, measurement, inspection, and testing
- 38 Auto machining lines
- 39-40 Optional configurations

#### Processing case:





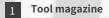




#### 01

#### 01 High Stability

- Integrated stress-relieved Meehanite casting iron guarantee the high rigidity of whole machine;
- The base is designed with a large span support foot and has better stability through computer finite element analysis which adds additional support to areas that need it;
- The guideway adopts large span design to improve the anti-overturning ability of the work surface;
- The column adopts an Inverse-Y design to increase the span, which improves the anti-torsion and anti-overturning ability of the machine by more than 30%;
- Some models have four guideways on the Y axis.




The tool magazine has a pre-selected function. In other words, the tool required for the next process is prepared (staged) at the same time while the machine is processing. This greatly improves the machining efficiency and reduces the waiting time of the machine.



#### 2 Tool change testing

The machine has undergone thousands of tool change tests before leaving the factory to ensure smooth and reliable tool change.





#### 3 Inverse-Y column

It has an Inverse-Y column structure, large rectangular section design, unique internal reinforcement structure, better deflection resistance, better torsion resistance, and ultrahigh rigidity. The column is connected with a strong bed to meet the rigidity requirements of strong cutting.



#### 4 Basic desig

Solid bed and rigid base are suitable for heavy cutting, highstrength gray cast iron with shock-absorbing capacity, through finite element analysis to ensure the machine stability and reliability.



#### 5 Four-guideway design

Some machines adopt four-guideway design, which effectively reduces the saddle deformation caused by the offset of the table and improves heavy load capacity during processing.



#### 03

#### 02 High-Speed

- Some models are designed with lightweight moving parts to reduce the load and improve the response speed of the whole machine, thereby greatly improve the machining efficiency.
- 12000RPM or 15000RPM direct drive spindle to improve the finish of surface as well as the processing efficiency.

#### 3 Spindle oil cooling system

The high-speed VMC is equipped with spindle oil chiller as standard, which can effectively control the thermal deformation of the spindle and ensure the high-speed cutting performance of the spindle.



#### 1 High speed direct drive spindle

- The high-speed direct drive spindle has a shorter transmission chain, which effectively reduces the vibration of the spindle and reduce the thermal expansion as well.
- The spindle adopts a labyrinth seal structure to prevent containment or chips enter into the spindle, effectively extending the life-span of the spindle.




#### 4 Large-span inverse-Y column

It adopts the wider-span column structure design, which has higher stability, improve the high speed moving performance of the machine and make machine more stable during high-speed cutting.



#### 2 High speed moving parts

Lighter weight moving parts design, which makes machine machining response performance better, is conducive to high-speed interpolation machining.



#### 5 High speed movement units

Equipped with high speed & silent ball screw and linear guide way to realize stable movement without crawl.



#### 03 High Precision

During the production and assembly process of the machine tool, dynamic balance test, temperature rise test, online vibration detection and ball screw pre-stretching process are carried out. Through a variety of quantifiable process methods, the machine tool accuracy and accuracy retention can be guaranteed.

#### 1 Dynamic balance test

The dynamic balance test is carried out during the assembly process, which effectively reduces the vibration during rotation and greatly improves the surface finish.



#### 3 Torque wrench

All major connection surface locking screws are locked by specially calibrated torque wrenches according to process standards to ensure the stability and long-term reliability of the connection.



#### 5 Pre-stretch

The ball screw adopts the pre-stretch process, which effectively reduces the backlash in the ball screw and helps reduce the heat transmission. This process improves the accuracy and strengthens the rigidity and avoid heat deformation.



#### 2 Vibration test

The machine performs vibration tests during the assembly process to ensure that high-standard machining finish requirements are met.



#### 4 Double-nut ball screw

Double-nut high-speed pre-load silent ball screws offering no backlash, high precision, high speed.



#### 6 Fine craftsmanship

The surface is meticulously hand scraped in order to achieve maximum assembly accuracy, rigid structure, and balanced load on all mating surfaces. This costs more but it ensures longer life and a perfect machining performance.



#### 04 Research & Development


With 7 R&D departments all with specific expertise and 150+ R&D engineers. Neway strives to deliver up to 20+ new design and improvement products per year. 10+ continuous improvement projects in fundamental areas, using the PLM full lifecycle management system to enhance R&D efficienc.

#### Ongoing continuously improving quality refining projects:

- Static stiffness testing and research of machine tools
- Research on vibration and dynamic stiffness of machine tools
- Research on spectrum analysis of machine tools
- Finite element analysis of complete machine and components
- Thermal deformation analysis of entire machine and components
- Research and application of high-speed ball screw center cooling system
- Research on intelligent development and application of CNC machine tools
- High-pressure chip breaking test and application of the protective seal

#### 1 Finite element analysis

The essential parts are all based on finite element analysis. The layout of the optimized structure is cast from high-quality cast iron materials with high stability and excellent shock absorption.




• Machine deformation analysis

## 3.0774/14/19 UC31 3.000066 May 1.000661 1.000066 1.0000677 1.

Column rigidity analysis

#### Dynamic analysis


Through dynamic performance balancing analysis, improves the natural frequency and vibration resistance of the machine.



Dynamic analysis

#### Thermal analysis

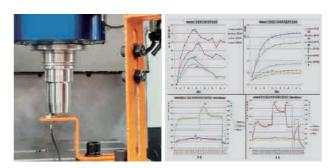
Thermal analysis of the spindle components reduces or controls the thermal deformation.



 $\bullet$  Thermal analysis of spindle

#### Temperature rise research

Through temperature rise research, we can effectively improve the machining accuracy and extend the life-span of machines, as well as reduce the precision error caused by temperature.



#### 5 Vibration research

Through the vibration research and analysis of the main drive system, it can provide effective reference for structural improvement and process improvement, and reduce the impact of vibration on machine tool using life and machining accuracy.







#### 05 Friendly Design

Careful attention to design detail along with, constant optimization, ease of operation, convenient location of keyboard and ease of maintenance make our machines a favorite.



# External lubrication pump

- Large front sliding door opening: to meet the large workpiece loading and unloading operations
- Machine top has pneumatic cylinder installation position reservation: easy to add auto functions
- Rotatable operation panel: can be rotated to the best viewing angle position for smoother operation
- Network and power integrated interface: convenient for machine tool networking and external power supply
- External air source processing unit: easy to observe and maintain
- External lubrication pump: easy for maintenance
- Chip conveyor: easy to clean up chips and reduce manual labor
- Internal tool magazine protection: reduce tool magazine failures and improve tool magazine reliability
- Tools platform: easy for tool changing and maintenance
- Ring-mounted water spray: enhanced cooling ability

#### 06 Industry Application

Complete product lines and rich options & configurations ensure Neway machines are widely applied in various industries.

Forging steel valve



## Industry Aaviation Processing site Internal cavity and pore, etc Material Cast aluminum Processing time 120min Feature High precision Processing machine VM450F



Battery tray frame profile							
Industry	New energy vehicle	Processing site	Outline、mounting hole				
Material	Aluminum	Processing time	9min				
Feature	High speed,High rigidity	Processing machine	VM2550XC				



Orbiting scroll			
Industry	Compressor	Processing site	Vortex line
Material	Aluminum	Processing time	12min
Feature	High precision, High speed	Processing machine	VM1160



Industry	Valve	Processing site	Surface, hole, thread
Material	Steel forging	Processing time	5min
Feature	High speed,High rigidity	Processing machine	VM950



Engine connecting rou			
Industry	Car	Processing site	Fine boring head hole
Material	40Cr	Processing time	2min
Feature	High precision	Processing machine	VM1150



Pump guide impeller			
Industry  Material  Feature	Water pump 316L Multi-axis interpolation	Processing site Processing time Processing machine	Blade surface Runner surface 30min VM650F

Attention: The above data are all from actual use cases. When the cutting conditions and environmental conditions are different, the above-listed data may not be achieved. Care must be taken to match feeds and speeds to optimize results.

08

#### 09

### VM Series High-efficiency Vertical Machining Center

- This series of models are designed with high rigidity, which can meet most machining applications requirements;
- The solid base and column adopt Neway's unique rib arrangement, which effectively guarantees the rigidity of the machine;
- Diversified development of the system and abundant optional accessories to facilitate customer use and meet processing needs easily;
- Some models adopt four-guideway design, large-span, and high-rigidity structure design, and can perform high-torque cutting, effectively reducing the saddle deformation caused by the overhang of the table and ensuring the load capacity during processing.



Main parameters	VM740SA/HA	VM1050S/H	VM1160S/H	VM1370S/H	VM1580S/H	VM1880S/H
Worktable size mm	750×420	1000×520	1100×600	1400×700	1500×800	1800×800
Axis travel X/Y/Z mm	650/420/500	850/520/560	1000/600/560	1300/700/700	1350/800/700	1700/850/700
Axis rapid travel X/Y/Z m/min	40/40/30	36/36/36	36/36/30	30/30/24(H) 24/24/20(S)	30/30/24(H) 24/24/20(S)	24/24/20
Max. spindle speed rpm	10000(belt)	8000(belt)	8000(belt)	8000(belt)	6000(belt)	6000(belt)
Number of tools Pc	20	24	24	24	24	24

#### 1 Four-guideway design

Some models are with four-guideway design (VM13 and bigger models ), which can effectively reduce the saddle deformation caused by the overhang of the table, and ensure the heavy load capacity during processing. The anti-deflection rigidity of the saddle is high, the carrying capacity is strong. And the excellent design of the guideway span can ensure the supporting rigidity of the casting for a long time.



#### 2 Casting structure design

The strong support structure is more in line with the principle of structural mechanics. After the computer finite element analysis, the reinforcement ribs are arranged reasonably, and the circular openings in casting can reduce the weight of the castings, reduce the deformation of the castings, and reduce the stress concentration.



#### 3 Reinforced slider connecting structure

It adopts reinforced slider connecting structure, and some models adopt the 6-slide structure, which effectively improves the rigidity of the headstock.



#### Quantitative lubrication system

Automatic oil pump and quantitative lubrication system provides lubrication to the guide ways and ball screws and precisely control the volume of oil to these critical components. A low-level alarm reminds operator before machine stop. The grease type lubrication can be applied as option.



#### VM1050S/H Processing capacity



Face milling tool					
Diameter D(mm)	ф80	Spindle speed S(RPM)	80		
Cutting depth Dp(mm)	2.5	Number of tool teeth			
Cutting width Ae(mm)	64	Cutting feed F(mm/min)	57		



1	Tapping			
	Diameter D(mm)	M20	Spindle speed S(RPM)	300
	Cutting depth Dp(mm)	/	Number of tool teeth	1
29	Cutting width Ae(mm)	/	Cutting feed F(mm/min)	750



U drill			
Diameter D(mm)	ф40	Spindle speed S(RPM)	1200
Cutting depth Dp(mm)	/	Number of tool teeth	1
Cutting width Ae(mm)	/	Cutting feed F(mm/min)	120



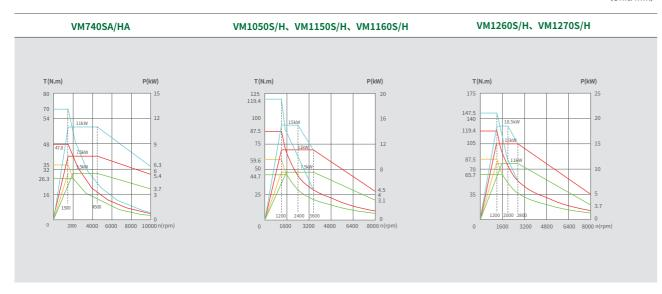
End milling to			
Diameter D(mm)	ф20	Spindle speed S(RPM)	1000
Cutting depth Dp(mm)	10	Number of tool teeth	4
Cutting width Ae(mm)	20	Cutting feed F(mm/min)	200

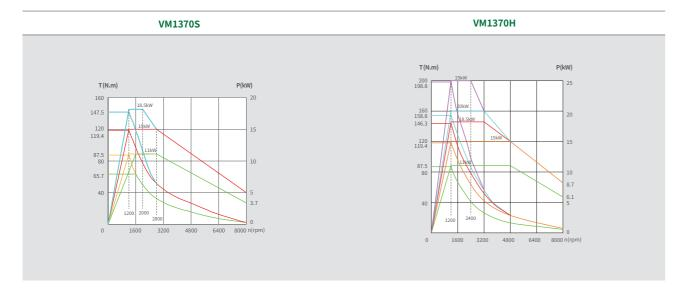
Attention: The above data are all from actual use cases. When the cutting conditions and environmental conditions are different, the above-listed data may not be achieved. Care must be taken to match feeds and speeds to optimize results.

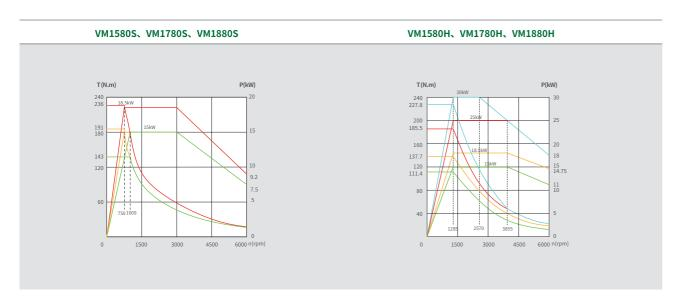
#### 111

#### Spindle Power Torque Diagram

(Unit: mm)

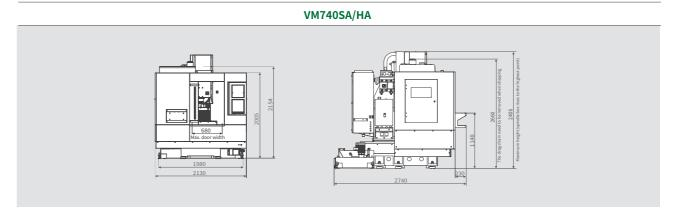


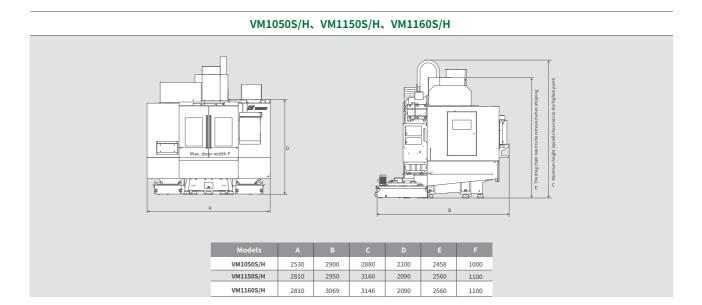


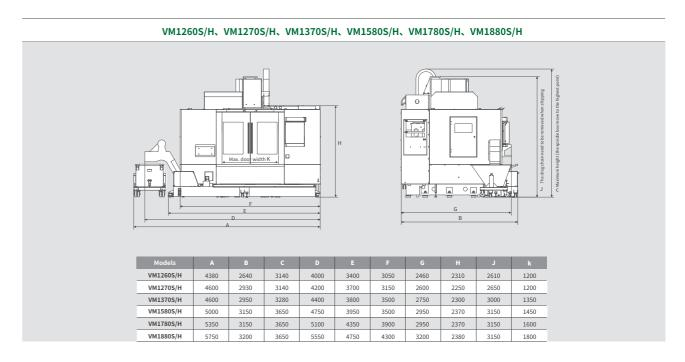


#### **External Dimensions**

(Unit: mm)









	Item	Unit	VM740SA/HA	VM1050S/H	VM1150S/H	VM1160S/H	VM1260S/H	VM1270S/H	VM1370S/H	VM1580S/H	VM1780S/H	VM1880S/H
Washtabla	Worktable size	mm	750×420	1000×520	1100×520	1100×600	1200×600	1200×700	1400×700	1500×800	1700×800	1800×800
Worktable	Max. worktable loading	kg	350	650	750	750	800	800	1100	1250	1500	1750
	Axis travel X/Y/Z	mm	650/420/500	850/520/560	1000/520/560	1000/600/560	1100/600/600	1100/700/600	1300/700/700	1350/800/700	1500/800/700	1700/850/700
Axis travel	Spindle terminal to worktable	mm	120~620	120~680	150~710	150~710	140~740	140~740	120~820	140~840	140~840	140~840
	Spindle center to column guideway	mm	485	580	590	660	650	770	773	868	868	900
Rapid travel	Axis rapid travel X/Y/Z	m/min	40/40/30	36/36/36	36/36/30	36/36/30	36/36/30	30/30/24	24/24/20 (S) 30/30/24 (H)	24/24/20 (S) 30/30/24 (H)	24/24/20 (S) 30/30/24 (H)	24/24/20
	Spindle motor power	kW	5.5/7.5	7.5/11 11/15	7.5/11 11/15	7.5/11 11/15	11/15	11/15	11/15	15/18.5	15/18.5	15/18.5
	Spindle motor power	rpm	10000(belt)	8000(belt)	8000(belt)	8000(belt)	8000(belt)	8000(belt)	8000(belt)	6000(belt)	6000(belt)	6000(belt)
Spindle	Spindle taper	-	7:24 taper NO.40	7:24 taper NO.40	7:24 taper NO.40 [7:24 taper NO.50]	7:24 taper NO.40 [7:24 taper NO.50]	7:24 taper NO.40 [7:24 taper NO.50]	7:24 taper NO.40 [7:24 taper NO.50]	7:24 taper NO.40 [7:24 taper NO.50]	7:24 taper NO.50	7:24 taper NO.50	7:24 taper NO.50
	Spindle temperature control	-	Oil chiller	[Oil chiller]	[Oil chiller]	[Oil chiller]	[Oil chiller]	[Oil chiller]	[Oil chiller]	Oil chiller	Oil chiller	Oil chiller
	Number of tools(disc type)	Pc	20	24	24	24	24	24	24	24	24	24
Tool	Tool shank	-	MAS403 BT40	MAS403 BT40	MAS403 BT40	MAS403 BT40	MAS403 BT40	MAS403 BT40	MAS403 BT40	MAS403 BT50	MAS403 BT50	MAS403 BT50
magazine	Pull stud	-	MAS403 P40T-1	MAS403 P40T-1	MAS403 P40T-1	MAS403 P40T-1	MAS403 P40T-1	MAS403 P40T-1	MAS403 P40T-1	MAS403 P50T-1	MAS403 P50T-1	MAS403 P50T-1
	Max. tool dia./length/weight	mm/mm/kg	Ф80/300/8	Ф80/300/8	Ф80/300/8	Ф80/300/8	Ф80/300/8	Ф80/300/8	Ф80/300/8	Ф110/350/15	Ф110/350/15	Ф110/350/15
	Tool change time (T-T)	S	1.7	1.8	1.8	1.8	1.8	1.8	1.8	2.5	2.5	2.5
Machining	Drilling(normalized mild steel)	mm	Ф30	Ф40	Ф40	Ф40	Ф45	Ф45	Ф45	Ф50	Ф50	Ф50
capacity	Tapping(normalized mild steel)	mm	M16	M20	M20	M20	M24	M24	M24	M30	M30	M30
	Milling(normalized mild steel)	cm³/min	150	200	200	200	250	250	250	300	300	300
	Auto chip conveyer	-	backside located coolant tank Rear[Sideway]	backside located coolant tank Rear[Sideway]	backside located coolant tank Front[Sideway]	backside located coolant tank Front[Sideway]	Front[Sideway]	Front[Sideway]	Front[Sideway]	Front[Sideway]	Front[Sideway]	Front[Sideway]
Others	Auto lubrication system	-	Standard	Standard	Standard	Standard	Standard	Standard	Standard	Standard	Standard	Standard
	Electrical cabinet air conditioner	-	Option	Option	Option	Option	Option	Option	Option	Option	Option	Option
Accuracy	Positioning accuracy(X/Y/Z)	mm	0.008	0.008	0.008	0.008	0.008	0.008	0.012/0.010/0.010	0.012/0.010/0.010	0.012/0.010/0.010	0.012/0.010/0.010
Accuracy	Repeatibility accuracy(X/Y/Z)	mm	0.005	0.005	0.005	0.005	0.005	0.005	0.008/0.006/0.006	0.008/0.006/0.006	0.008/0.006/0.006	0.008/0.006/0.006
	CNC controller	-	NEWA	Y FANUC [SIEMENS、Mistubishi]					NEWAY	FANUC [SIEMENS、Mistubishi]		
Others	General power	KVA	20	25	25	25	35	35	35	40	40	40
Others	Air flow(L/min)/ pressure(bar)	-	280/6~8	280/6~8	280/6~8	280/6~8	280/6~8	280/6~8	280/6~8	280/6~8	280/6~8	280/6~8
	Machine weight	kg	3800	5500	6500	6800	7200	8000	9500	11000	13000	14200
	Machine dimension(L×W×H)	mm	2130×2740×2660	2530×2900×2880	2810×2900×3160	2810×3020×3160	4350×2650×3170	4500×2930×3140	4600×2950×3280	5000×3150×3650	5350×3100×3650	5750×3200×3650

#### Basic configurations

Coolant system, chip flush system, central lubrication system, full enclosure, air resource unit, spindle air curtain, air blow, air gun, three color lamp

#### Optional accessories:

Mitsubishi M80 CNC controller, SIMENS 828D CNC controller, 4th axis, 5th axis, column height increase, ZF gear box, coolant through spindle, oil-water separater, special fixtures, various chip conveyers.

[ ]Option

#### 1

### VM Series High-speed Vertical Machining Center

- This series of models adopt high-speed direct drive spindle and lightweight design, which improves the overall response speed of the machine and shorten the cycle time;
- The large-span base and high-rigidity column make the machine vibration greatly reduced during high-speed movement;
- All ball screws are per-stretched to ensure the good positioning accuracy and repeatability accuracy of the machine and virtually eliminates backlash;
- The integrated headstock design ensures fast response of Z-axis and better rigidity.



Main parameters		VM740SL/HL	VM950SL/HL	VM1050SL/HL	VM1155SL/HL	VM1270SL/HL
Worktable size	mm	750×420	950×520	1000×520	1100×550	1200×700
Axis travel X/Y/Z	mm	650/420/500	850/520/560	850/520/560	1000/550/560	1100/700/600
Axis rapid travel X/Y/Z	m/min	48/48/48	40/40/30	48/48/48	48/48/48	36/36/30
Max. spindle speed	rpm	12000(Direct connection) [15000(Direct connection)]				
Number of tools	Pc	20	24	24	24	24

#### VM950SL Processing capacity



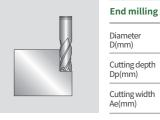
Face milling t	ool		
Diameter D(mm)	ф80	Spindle speed S(RPM)	800
Cutting depth Dp(mm)	2	Number of tool teeth	6
Cutting width Ae(mm)	64	Cutting feed F(mm/min)	576



Tapping			
Diameter D(mm)	M20	Spindle speed S(RPM)	260
Cutting depth Dp(mm)	/	Number of tool teeth	1
Cutting width Ae(mm)	/	Cutting feed F(mm/min)	650



U drill			
Diameter D(mm)	ф40	Spindle speed S(RPM)	1200
Cutting depth Dp(mm)	/	Number of tool teeth	1
Cutting width Ae(mm)	/	Cutting feed F(mm/min)	120



Diameter D(mm)	ф20	Spindle speed S(RPM)	1000
Cutting depth Dp(mm)	8	Number of tool teeth	4
Cutting width Ae(mm)	20	Cutting feed F(mm/min)	200

Attention: The above data are all from actual use cases. When the cutting conditions and environmental conditions are different, the above-listed data may not be achieved. Care must be taken to match feeds and speeds to optimize results.

#### 1 High-speed direct drive spindle

Adopts advanced assembly technology and effective test methods to ensure the minimum vibration of the spindle during high-speed motion, greatly improving the machining accuracy and the surface finish quality of the workpiece.



#### 2 Lightweight moving parts

The lightweight design of moving parts makes the machining response better, and conducive to high-speed interpolation processing.



#### 3 Large-span design

The large-span design owns high rigidity, which can effectively resist the overturning moment in fast movement and increase the stability of the whole machine.

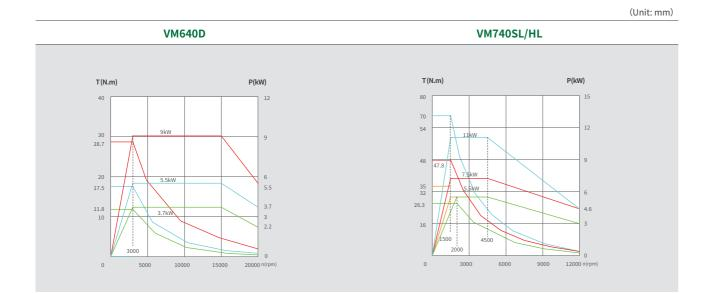


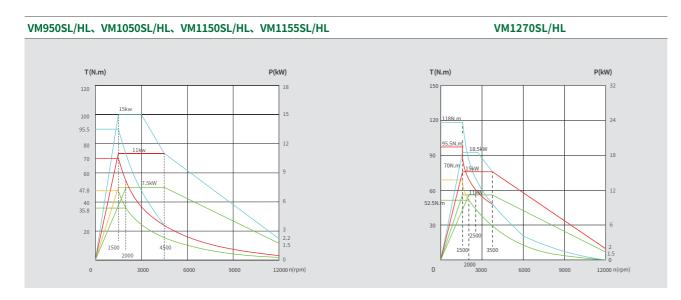
#### 4 Integrated spindle box

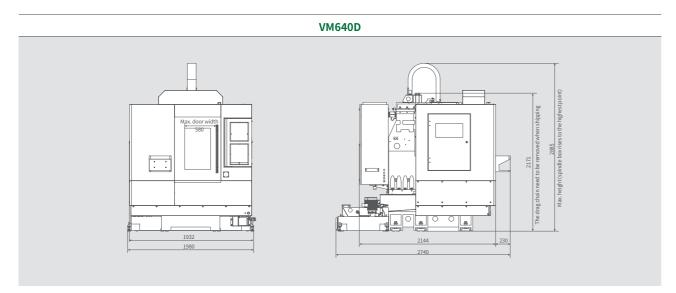
Z-axis can respond quickly with better rigidity and good dynamic response.

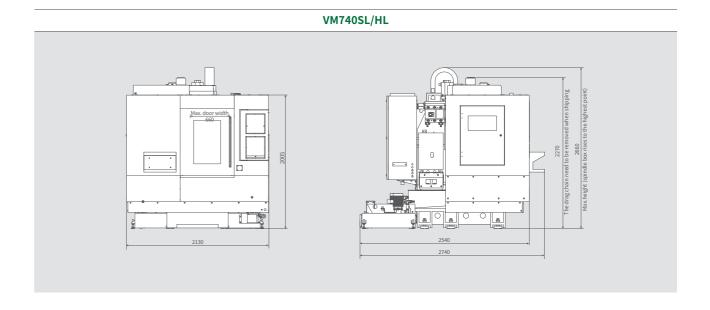


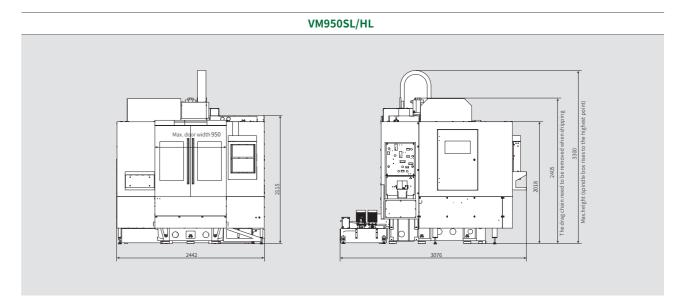
#### Spindle Power Torque Diagram X External Dimensions

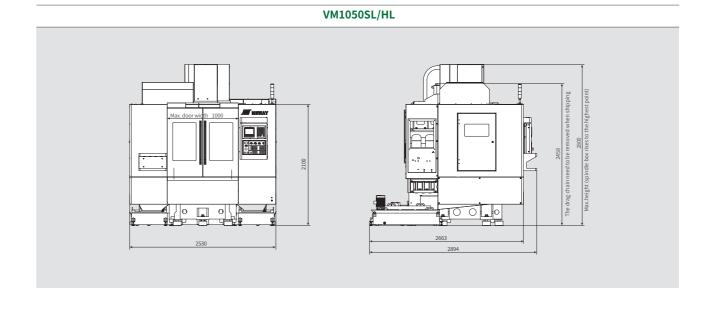




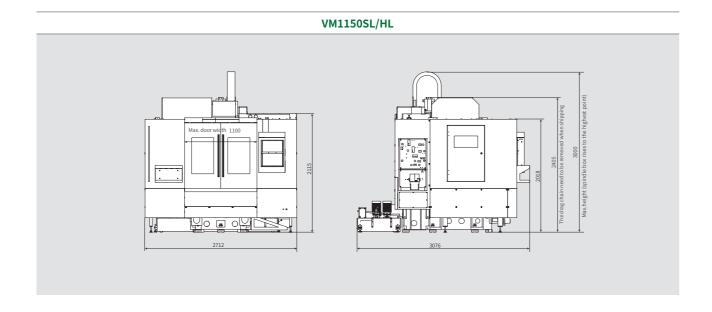


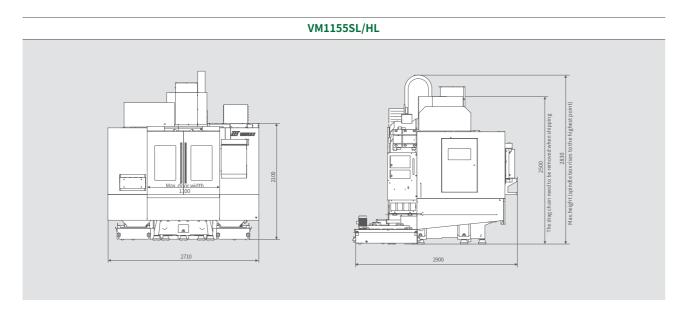


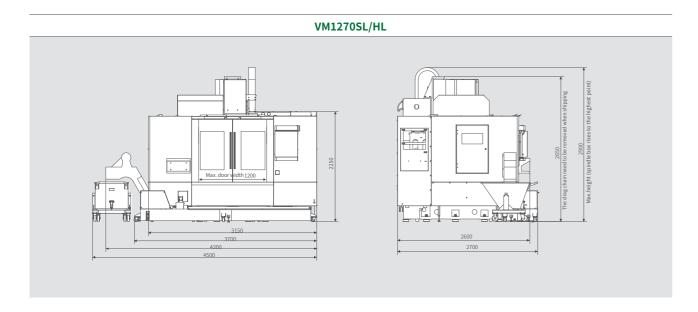












Item	Unit	VM640D	VM740SL/HL	VM950SL/HL	VM1050SL/HL	VM1150SL/HL	VM1155SL/HL	VM1270SL/HL
Worktable size	mm	650x400	750×420	950×520	1000×520	1100×520	1100×550	1200×700
Max. worktable loading	kg	250	350	500	550	600	600	800
Axis travel X/Y/Z	mm	510/400/350	650/420/500	850/520/560	850/520/560	1000/520/560	1000/550/560	1100/700/600
Spindle terminal to worktable	mm	150~500	120~620	120~680	120~680	120~680	120~680	140~740
Spindle center to column guideway	mm	458	485	575	580	575	580	770
Axis rapid travel X/Y/Z	m/min	60/60/60	48/48/48	40/40/30	48/48/48	40/40/30	48/48/48	36/36/30
Spindle motor power	kW	3.7/5.5	5.5/7.5	7.5/11	7.5/11	7.5/11	7.5/11	11/15
Max. spindle speed	rpm	20000 (direct connection)			00(direct connection) 00(direct connection)			
Spindle taper	-				7:24 taper NO.40			
Spindle temperature control	-	oil chiller	oil chiller	oil chiller	oil chiller	oil chiller	oil chiller	oil chiller
Number of tools	Рс	16(clamp arm/servo)	20	24	24	24	24	24
Tool shank	-		MAS403 BT40					
Pull stud	-		MAS403 P40T-1					
Max. tool dia./length/weight	mm/mm/kg	Ф100/250/3	Ф80/300/8	Ф80/300/8	Ф80/300/8	Ф80/300/8	Ф80/300/8	Ф80/300/8
Tool change time (T-T)	S	1.6	1.7	1.8	1.8	1.8	1.8	1.8
Drilling(normalized mild steel)	mm	Ф16	Ф30	Ф40	Ф40	Ф40	Ф40	Ф45
Tapping(normalized mild steel)	mm	M10	M16	M20	M20	M20	M20	M24
Milling(normalized mild steel)	cm³/min	60	150	200	200	200	200	250
Auto chip conveyer	-	Option	Option	Option	Option	Option	Option	Standard
Auto lubrication system	-	Standard	Standard	Standard	Standard	Standard	Standard	Standard
Electrical cabinet air conditioner	-	Option	Option	Option	Option	Option	Option	Option
Positioning accuracy(X/Y/Z)	mm	0.008	0.008	0.008	0.008	0.008	0.008	0.008
Repeatibility accuracy(X/Y/Z)	mm	0.005	0.005	0.005	0.005	0.005	0.005	0.005
CNC controller	-			NEWAY FAN	NUC [SIEMENS、M	itsubishi]		
General power	KVA	15	20	25	25	25	25	35
Air flow(L/min)/ pressure(bar)	-	280/6~8	280/6~8	280/6~8	280/6~8	280/6~8	280/6~8	280/6~8
Machine weight	kg	3000	3800	5000	5500	5600	5800	8000
Machine dimension(L×W×H)	mm	1980×2740×2855	2130×2740×2660	2442×3076×3000	2530×2900×2800	2712×3076×3000	2710×2900×2830	4500×2930×3140

#### Standard Configurations

Direct connection spindle, rear chip conveyor, cooling system, chip flushing system, spindle oil cooling system, centralized lubrication system, full enclosure splash guard, pneumatic processing unit, spindle air curtain protection, air cooling, Air gun, Tri-color light, oil collector box.

#### Optional Configurations:

Mitsubishi M80 CNC controller, SIEMENS 828D CNC controller, 4th axis, column height increase, coolant through spindle, special jigs and fixtures, etc.; rear chip conveyor, roller type chip conveyor, aluminum scraper type chip conveyor, magnetic scraper type chip conveyor.

[ ]Option

#### VM Series-Buit-in Motor Spindle Machining Center

- This series of machine adopts the design of built-in spindle, combined with further development and optimization of system functions, which achieves better machining performance;
- Low vibration and low temperature increase of the whole machine, effectively improving the machining accuracy for parts;
- Better curve performance, maintaining a larger machining torque during high-speed motion, enhancing the machining efficiency;
- With higher accuracy, the machine can realize better surface finish of the parts, which is more suitable for machining of aluminum alloy parts and non-ferrous metal parts.



Main parameters		VM1050V	VM1160V	VM1580V	VM1780V
Worktable size	mm	1000×520	1100×600	1500×800	1700×800
Axis travel X/Y/Z	mm	850/520/560	1000/600/560	1350/800/680	1500/800/680
Axis rapid travel X/Y/Z	m/min	40/40/30	36/36/30	30/30/24	30/30/24
Max.spindle speed	rpm	15000(built-in) [18000(built-in)] [24000(built-in)]	15000(built-in) [18000(built-in)] [24000(built-in)]	15000(built-in) [18000(built-in)] [24000(built-in)]	15000(built-in) [18000(built-in)] [24000(built-in)]
Number of tools	Pc	24	24	24	24

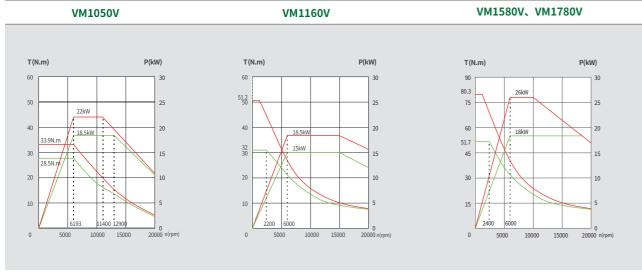




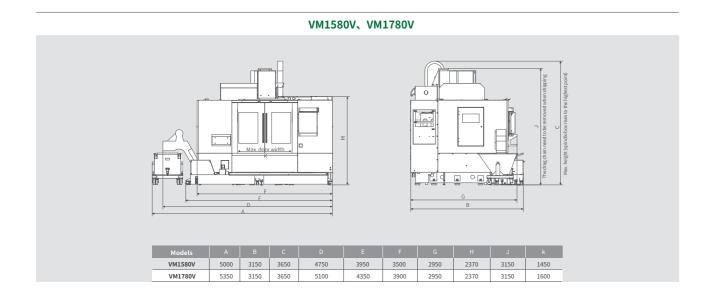
#### Spindle Power Torque Diagram

#### External Dimensions





## 



	Item	Unit	VM1050V	VM1160V	VM1580V	VM1780V
	Worktable size	mm	1000×520	1100×600	1500×800	1700×800
Worktable	Max. worktable loading	kg	550	750	1250	1500
	Axis travel X/Y/Z	mm	850/520/560	1000/600/560	1350/800/700	1500/800/700
Axis travel	Spindle terminal to worktable	mm	120~680	150~710	140~840	150~840
	Spindle center to column guideway	mm	580	659	868	868
Rapid travel	Axis rapid travel X/Y/Z	m/min	40/40/36	36/36/30	30/30/24	30/30/24
	Spindle motor power	kW	18.5/28.5	15/18.5	18.5/26	18.5/26
Spindle	Max. spindle speed	rpm	15000(built-in) [18000(built-in)] [24000(built-in)]	15000(built-in) [18000(built-in)] [24000(built-in)]	15000(built-in) [18000(built-in)] [24000(built-in)]	15000(built-in) [18000(built-in)] [24000(built-in)]
	Spindle taper	-	7:24 taper NO.40 [1:10 taper HSK A63]	7:24 taper NO.40 [1:10 taper HSK A63]	7:24 taper NO.40 [1:10 taper HSK A63]	7:24 taper NO.40 [1:10 taper HSKA63]
	Spindle temperature control	-	oil cooler[water cooler]	oil cooler[water cooler]	oil cooler[water cooler]	oil cooler[water cooler]
	Number of tools	Рс	24	24	24	24
Tool	Tool shank	-	MAS403 BBT40 [HSK A63]	MAS403 BBT40 [HSK A63]	MAS403 BBT40 [HSK A63]]	MAS403 BBT40 [HSK A63]]
magazine	Pull stud	-	MAS403 P40T-1	MAS403 P40T-1	MAS403 P40T-1	MAS403 P40T-1
	Max. tool dia./length/weight	mm/mm/kg	Ф80/300/8	Ф80/300/8	Ф80/300/8	Ф80/300/8
	Tool change time (T-T)	S	1.8	1.8	1.8	1.8
	Drilling(normalized mild steel)	mm	Ф20	Ф20	Ф25	Ф25
Machining capacity	Tapping(normalized mild steel)	mm	M12	M12	M16	M16
	Milling(normalized mild steel)	cm³/min	80	80	120	120
	Auto chip conveyer	-	front side way	front side way	front side way	front side way
Others	Auto lubrication system	-	Standard	Standard	Standard	Standard
	Electrical cabinet air conditioner	-	Standard	Standard	Standard	Standard
Accuracy	Positioning accuracy(X/Y/Z)	mm	0.008	0.008	0.012/0.010/0.010	0.012/0.010/0.010
Accuracy	Repeatibility accuracy(X/Y/Z)	mm	0.005	0.005	0.008/0.006/0.006	0.008/0.006/0.006
	CNC controller	-	NEW	AY FANUC [SIEMENS、Mitsub	ishi]	
	General power	KVA	25	25	35	35
Others	Air flow (L/min)/ pressure(bar)	-	280/6~8	280/6~8	280/6~8	280/6~8
	Machine weight	kg	5500	6800	11000	13000
	Machine dimension(L×W×H)	mm	2530×2900×2800	2800×3050×3000	5000×3150×3650	5350×3150×3650

#### Standard Configurations:

High-speed electric spindle, Chip conveyor, Cooling system, Chip flushing system, Spindle oil/water cooling system, Centralized lubrication system, Full enclosure splash guard, Pneumatic processing unit, Spindle air curtain protection, Air cooling, Air gun, Tri-color light, Oil collector box.

#### Optional Configurations:

SIMENS 828D CNC controller, 4th axis, 5th axis, Coolant through spindle, Special jigs and fixtures, Chain type chip conveyor, Roller type chip conveyor, Aluminum scraper type chip conveyor, Magnetic scraper type chip conveyor.

[ ]Option



#### VM Series – Heavy-duty Vertical Machining Center

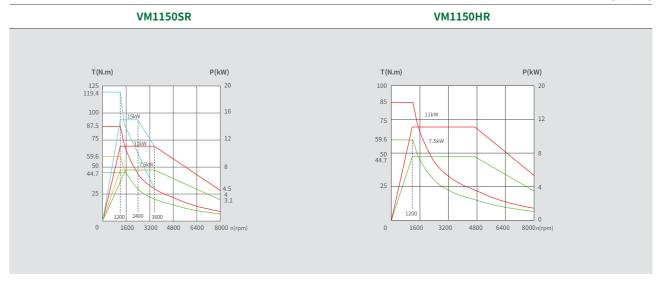
- This series adopt box guideway design with strong carrying capacity;
- Full turcite B coated guideway surface with good vibration absorption and low friction;
- The high-torque spindle motor is well equipped with stronger cutting capacity;
- Gear drive spindle box can be equipped to realize higher rigidity.

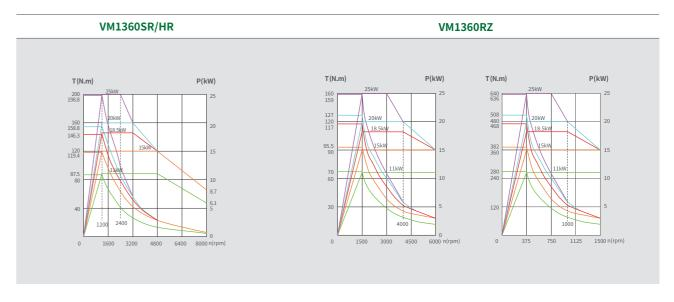


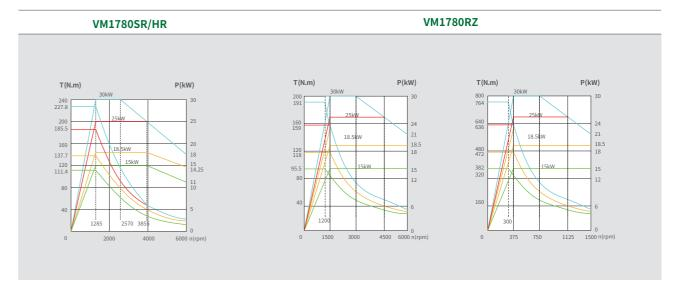
Main parameters		VM1150HR/SR	VM1360HR/SR	VM1780SR/HR	VM1780RZ
Worktable size	mm	1100×520	1350×600	1700×800	1700×800
Axis travel X/Y/Z	mm	1000/520/560	1200/600/600	1500/800/680	1500/800/680
Axis rapid travel X/Y/Z	m/min	20/20/18	20/20/18	18/18/15	18/18/15
Max.spindle speed	rpm	8000	8000	6000	6000(齿轮传动)
Number of tools	Pc	24	24	24	24

#### Spindle Power Torque Diagram

(Unit: mm)







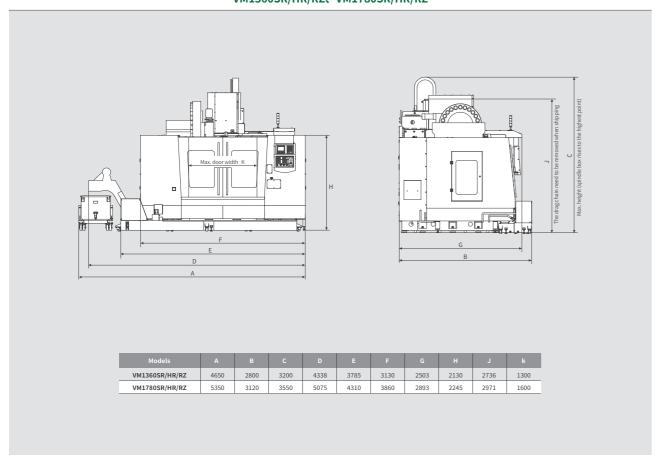


#### **External Dimensions**

(Unit: mm)

## VM1150SR/HR Jacob width and construction and plant act on service applied act on service a

#### VM1360SR/HR/RZ、VM1780SR/HR/RZ



	Item	Unit	VM1150SR/HR	VM1360SR/HR	VM1360RZ	VM1780SR/HR	VM1780RZ
Worktable	Worktable size	mm	1100×520	1350×600	1350×600	1700×800	1700×800
WOIKLADIE	Max. worktable loading	kg	750	1000	1000	1500	1500
	Axis travel X/Y/Z	mm	1000/520/560	1200/600/600	1200/600/600	1500/800/680	1500/800/680
Axis travel	Spindle terminal to worktable	mm	150~710	150~750	120~720	150~830	150~830
	Spindle center to column guideway	mm	590	665	665	868	880
Rapid travel	Axis rapid travel X/Y/Z	m/min	20/20/18	20/20/18	20/20/18	18/18/15	18/18/15
	Spindle motor power	kW	7.5/11	11/15	11/15	15/18.5	15/18.5
	Max. spindle speed	rpm	8000	8000	6000(gear drive)	6000	6000(gear drive)
Spindle	Spindle taper	-	7:24 taper NO.40	7:24 taper NO.40	7:24 taper NO.40	7:24 taper NO.40	7:24 taper NO.40
	Spindle temperature control	-	[oil cooler]	[oil cooler]	oil cooler	oil cooler	oil cooler
	Number of tools	把	24	24	24	24	24
	Tool shank	-	MAS403 BT40	MAS403 BT40	MAS403 BT50	MAS403 BT50	MAS403 BT50
Tool magazine	Pull stud	-	MAS403 P40T-1	MAS403 P40T-1	MAS403 P40T-1	MAS403 P50T-1	MAS403 P50T-1
	Max. tool dia./length/weight	mm/mm/kg	Ф80/300/8	Ф80/300/8	Ф110/350/15	Ф110/350/15	Ф110/350/15
	Tool change time (T-T)	S	1.8	1.8	2.5	2.5	2.5
	Drilling(normalized mild steel)	mm	Ф40	Ф45	Ф65	Ф50	Ф80
Machining capacity	Tapping(normalized mild steel)	mm	M20	M24	M40	M30	M50
	Milling(normalized mild steel)	cm³/min	200	250	360	300	420
	Auto chip conveyer	-	side way	side way	side way	side way	side way
Others	Auto lubrication system	-	standard	standard	standard	standard	standard
	Electrical cabinet air conditioner	-	option	option	option	option	option
	Positioning accuracy(X/Y/Z)	mm	0.012/0.010/0.010	0.012/0.010/0.010	0.012/0.010/0.010	0.015/0.012/0.012	0.015/0.012/0.012
Accuracy	Repeatibility accuracy(X/Y/Z)	mm	0.008	0.008	0.008	0.010/0.010/0.010	0.010/0.010/0.010
	CNC controller	-		NEWAY FANU	JC [SIEMENS、Mitsubis	shi]	
	General power	KVA	25	35	35	40	40
Others	Air flow(L/min)/ pressure(bar)	-	280/6~8	280/6~8	280/6~8	280/6~8	280/6~8
	Machine weight	kg	7000	9000	9000	13000	13300
	Machine dimension(L×W×H)	mm	4050×2650×3120	4650×2800×3200	4650×2800×3200	5350×3120×3550	5350×3120×3550

#### Basic configurations:

Auto chip conveyer, coolant system, chip flush system, central lubrication system, full enclosure, air resource unit, spindle air curtain, air blow, air gun, three color lamp

#### Optional accessories:

Mitsubishi M80 CNC controller, SIMENS 828D CNC controller, 4th axis, 5th axis, column height increase, ZF gear box (not available for RZ), coolant through spindle, oil-water separater, special fixtures, various chip conveyers.

[ ]option

Main parameters

#### VM Series-Portal Vertical Machine Center

• This series of model adopts mechatronic design, reasonable structure, and convenient use;

VM12100B

- The three axes adopt linear roller guideway, which has small vibration during a high-speed feed, and there is no creep during a low-speed feed, ensuring high precision and stability;
- High-rigidity, high-precision bearings ensure high precision for long-term machining;
- It is suitable for the precise processing of complex workpieces such as a box, board, plate, and casing;
- Equipped with ZF gear box, coolant through the spindle, and heightening column, it is suitable for high-efficiency machining of valve parts.

#### Gantry frame structure design

The structure is reasonable, with high rigidity, high torque, and good dynamic characteristics. The worktable can travel between the column, and the travel of X-axis is 1200mm.

#### 2 Powerful drilling and milling

the whole machine has good rigidity, tiny vibration in powerful cutting, it can be used for  $\varphi80\text{mm}$  drilling processing

#### 3 Big machining area


- It is suitable for processing φ1200mm round parts and 1200X1200mm square parts.
- Standard work table: 1200X1000mm
   Optional work table: 1400X1200mm

#### 4 Stepped column

- The stepped column has good structural rigidity. The guide way span is large; the distance between the center of the spindle and the Z-axis guide surface is short, which reduce the overturn torque and improves the rigidity.
- The distance between the center of the spindle and the X-axis guide surface is 426mm.

#### 5 Integral heightening column (option)

- Column heightens 200mm:
   The distance between spindle and work table surface is 400 ~ 1000 mm.
- Column heightens 400mm:
   The distance between spindle and work table surface is 600 ~ 1200 mm, which is suitable for the processing of large size workpiece.



#### VM12100B processing capacity





Tapping			
Diameter D(mm)	M30	Spindle speed S(RPM)	230
Cutting depth Dp(mm)	/	Number of tool teeth	1
Cutting width Ae(mm)	/	Cutting feed F(mm/min)	805



 Diameter D(mm)
 \$\phi45\$
 Spindle speed S(RPM)
 \$100

 Cutting depth Dp(mm)
 \$/
 Number of tool teeth
 1

 Cutting width Ae(mm)
 \$/
 Cutting feed F(mm/min)
 \$110

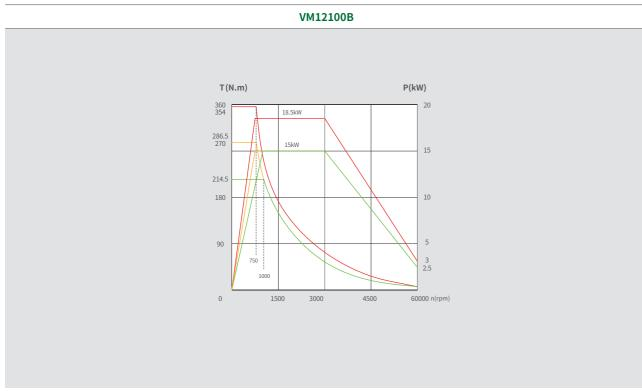


End milling to	ool		
Diameter D(mm)	ф20	Spindle speed S(RPM)	1000
Cutting depth Dp(mm)	20	Number of tool teeth	4
Cutting width Ae(mm)	20	Cutting feed F(mm/min)	200

Attention: The above data are all from actual use cases. When the cutting conditions and environmental conditions are different, the above-listed data may not be achieved. Care must be taken to match feeds and speeds to optimize results.

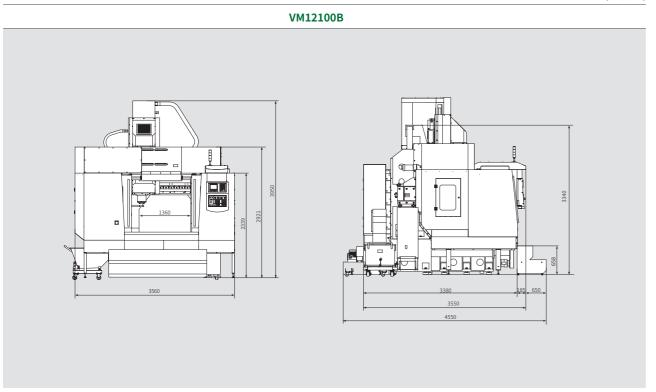
#### Spindle Power Torque Diagram

(Unit: mm)



#### **External Dimensions**

(Unit: mm)



	Item	Unit	VM12100B
Worktable	Worktable size	mm	1200x1000
Worklable	Max. worktable loading	kg	2000
	Axis travel X/Y/Z	mm	1200/1200/600
Axis travel	Spindle terminal to worktable	mm	200~800 [400~1000] [600~1200]
	Spindle center to column guideway	mm	426
Rapid travel	Axis rapid travel X/Y/Z	30/30/24	
	Spindle motor power	kW	15/18.5
Spindle	Max. spindle speed	rpm	5000
Spindle	Spindle taper	-	7:24 taper NO.50
	Spindle temperature control	-	oil cooler
	Number of tools	Pc	24 (disc type)
	Tool shank	-	MAS403 BT50
Tool magazine	Pull stud	-	MAS403 P50T-1
	Max. tool dia./length/weight	mm/mm/kg	Ф110/350/15
	Tool change time (T-T)	S	2.5
	Drilling(normalized mild steel)	mm	Ф60
Machining capacity	Tapping(normalized mild steel)	mm	M36
	Milling(normalized mild steel)	cm³/min	350
	Auto chip conveyer	-	rear side way
Others	Auto lubrication system	-	standard
	Electrical cabinet air conditioner	-	option
	Positioning accuracy (X/Y/Z)	mm	0.010/0.010/0.008
Accuracy	Repeatibility accuracy (X/Y/Z)	mm	0.006/0.006/0.005
	CNC controller	-	NEWAY FANUC [SIEMENS、Mitsubishi]
	General power	KVA	35
O.I.	Air flow (L/min)/ pressure (bar)	-	280/6~8
Others	Machine weight	kg	15000
	Machine dimension (L×W×H)	mm	3560×4550×3950

#### Basic configurations:

Double spiral chip conveyer and chain type chip conevyer, coolant system, chip flush system, spindle oil chiller system, central lubrication system, full enclosure, air resource unit, spindle air curtain, air blow, air gun, three color lamp.

#### Optional accessories:

Mitsubishi M80 CNC controller, SIMENS 828D CNC controller, 4th axis, column height increase, coolant through spindle, oil-water separater, special fixtures, various chip conveyers.

[ ]option

#### **VM Series**

#### **Five-axis Vertical Machining Center**

This series of models are 5-axis vertical machining center, which can realize 5-axis interpolation of X, Y, Z, B and C axes at the same time. It is especially suitable for machining parts with complex curved surfaces, such as impeller, blade, mold and spatial cam. They are widely applied for military, mold, aerospace, power generation and shipbuilding industries.

- It is equipped with DDR spindle or built-in motor spindle, which are with little temperature rise and thermal deformation, suitable for precision cutting;
- It can configure the mechanical rotary table and direct drive table to ensure the accuracy of the machining surface;
- All of them configurate 5-axis linear scale to improve the machining accuracy;
- The integrated headstock design ensures fast response of Z-axis and better rigidity.



Main parameters		VM450F	VM650F		
Worktable size	mm	ф450	φ650		
Axis travel X/Y/Z	mm	450/400/400	650/550/500		
Axis rapid travel X/Y/Z	m/min	48/48/40	48/48/40		
Max. spindle speed	rpm	15000	18000		
Number of tools	Pc	30(disc type)	30(disc type)		

- Gantry type structure with high rigidity, integrated cast iron of ;machine bed and column, a small distance from spindle center to the Z-axis, which reduces spindle box overturn moment, improves machine precision and stability;
- Main key parts, such as bed, cross beam, sliding saddle and spindle box are all made of phenolic resin molding, high-strength and goodquality cast iron which ensures good stability;
- Adopting the international advanced machine design concept, the structure is reasonable and reliable.

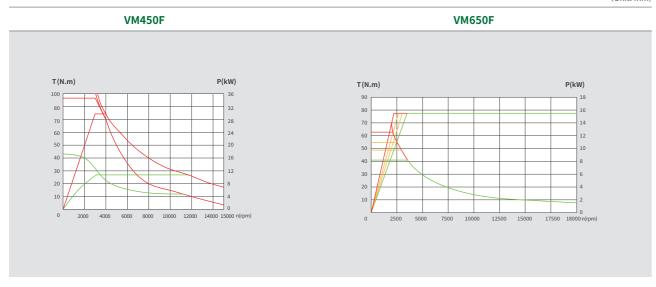




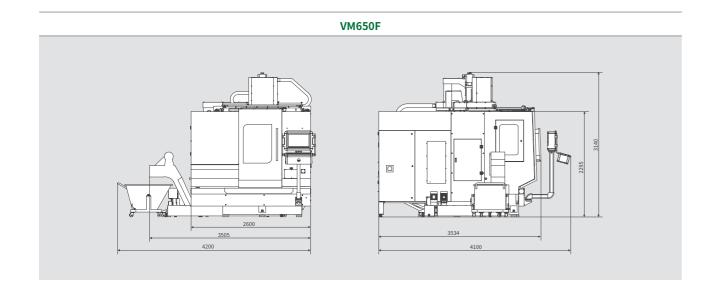
#### Spindle Power Torque Diagram

#### **External Dimensions**

(Unit: mm)



## VM450F



	Item	Unit	VM450F	VM650F	
Worktable	Worktable size	mm	ф450	ф650	
WORKLADIE	Max. worktable loading	kg	200	300	
	Axis travel X/Y/Z	mm	450/400/400	650/550/500	
Axis travel	B/C axis rotation angle	mm	±110°/360°	±110°/360°	
	Spindle terminal to worktable	mm	140~540	175~675	
Rapid travel	Axis rapid travel X/Y/Z	m/min	48/48/40	48/48/40	
napia travet	Rotational speed B/C	rpm	25	25	
	Spindle motor power	kW	10.6	15.5	
Spindle	Max. spindle speed	rpm	15000	18000	
Spiriate	Spindle taper	-	7:24 taper NO.40	HSK A63	
	Spindle temperature control	-	Water chiler	Water chiler	
	Number of tools	Pc	30 (disc type)	30 (disc type)	
Tool	Tool shank	-	MAS403 BT40	HSK A63	
magazine	Max. tool dia./length/weight	mm/mm/kg	Φ76/300/8	Ф76/300/8	
	Tool change time (T-T)	s	1.8	1.8	
	Drilling (normalized mild steel)	mm	Ф30	Ф40	
Machining capacity	Tapping (normalized mild steel)	mm	M16	M20	
	Milling (normalized mild steel)	cm³/min	150	200	
	Auto chip conveyer	-	side way	side way	
Others	Auto lubrication system	-	Standard	Standard	
	Electrical cabinet air conditioner	-	Standard	Standard	
	Positioning accuracy (X/Y/Z)	mm/sec	0.006/10	0.006/10	
Accuracy	Repeatibility accuracy (X/Y/Z)	mm/sec	0.004/5	0.004/5	
	CNC controller	-	SIEMENS ONE	SIEMENS ONE	
	General power	KVA	35	35	
Others	Air flow (L/min)/ pressure (bar)		280/6~8	280/6~8	
	Machine weight	kg	8000	12000	
	Machine dimension (L×W×H)	mm	3690×4170×2940	4200×4100×3140	

#### Basic configurations:

5 axis with optical scales, chain type chip conveyer, coolant system, chip flush system, three color lamp, central lubrication system, air resource unit, spindle air curtain, air blow, air gun.

#### Optional accessories

Coolant through spindle, special fixtures, built-in spindle 18000-24000, direct drive worktable, various chip conveyers.

[ ]Option



#### VM Series-Industry Specific Machine Center

Specialized for die-cast aluminum parts, long parts and graphite/semiconductor parts

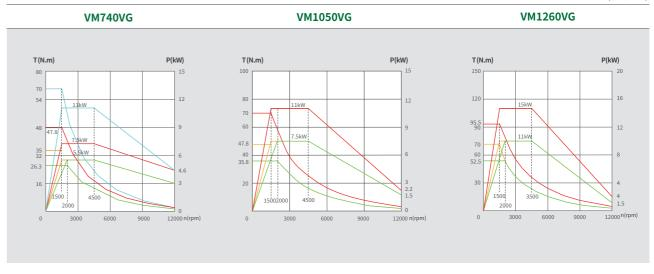
- This machine series is specially designed for high-efficiency machining of die-cast aluminum part, long parts, and graphite/semiconductor parts.
- The spindle adopts high-speed directly-connected structure, with higher vibration control requirements, smoother machining, higher surface quality, reducing manual grinding and trimming.
- Servo tool magazine, faster tool change, less auxiliary time and higher machining efficiency;
- High-acceleration design, higher efficiency in multi-hole machining;
- The large span bed and column structure design ensures more stable machining when working with high acceleration and deceleration;
- Equipped with dual-side screw type conveyor and chain type conveyor, more convenient for aluminum chip discharge;
- Grease lubrication system adopted, to reduce the contamination of thin oil on workpieces.

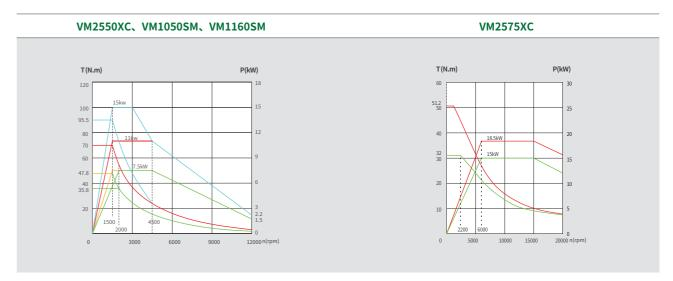


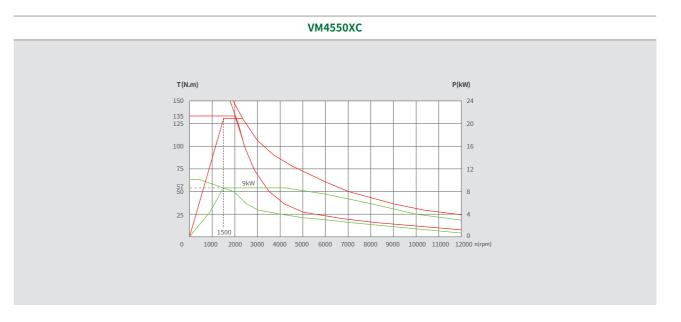
Main parameters		VM1260VG	VM2550XC	VM1160SM		
Worktable size	mm	1200×600	2700×550	1100×600		
Axis travel X/Y/Z mm		1100/650/600	2500/500/520	850/520/520		
Axis rapid travel X/Y/Z m/min		36/36/30	60/30/30	36/36/30		
Max. spindle speed rpm		12000(direct connection) [15000built in)]	12000(直联)	12000(direct connection)		
Number of tools	Pc	24(Variable frequency tool magazine)	20(disc type)	24(disc type)		

#### Spindle Power Torque Diagram







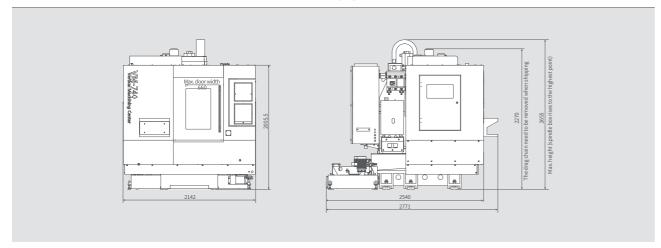




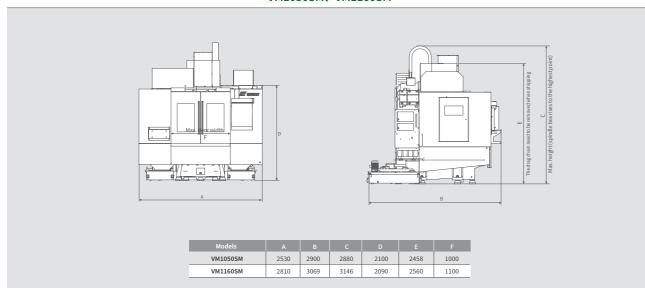
#### **External Dimensions**

(Unit: mm)

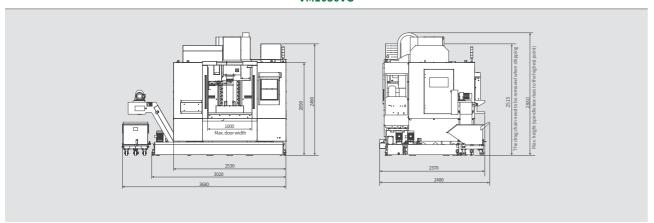
#### VM740VG



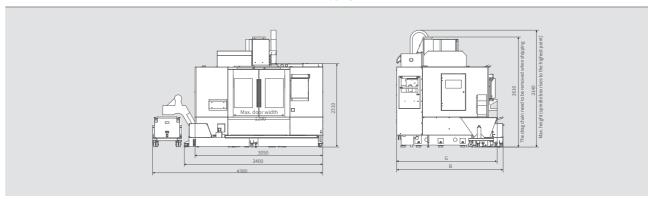
#### VM1050SM、VM1160SM



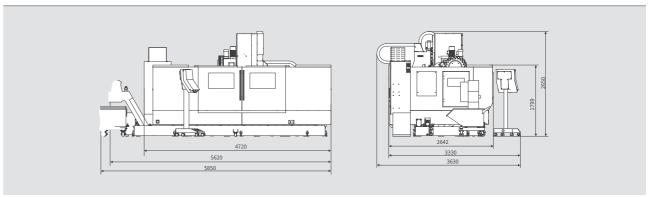
#### VM1050VG



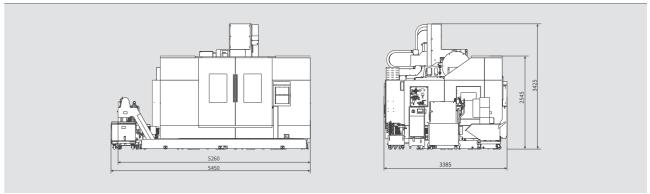
#### VM1260VG



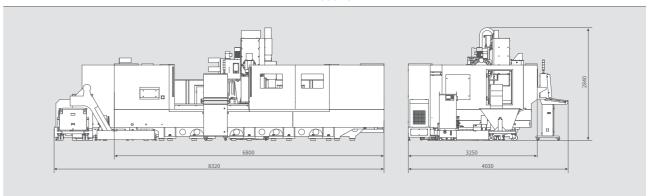
#### VM2550XC



#### VM2575XC



#### VM4550XC



- 4		
- 4		
-	4	
м	4	ш

	Item	Unit	VM740VG	VM1050VG	VM1260VG	VM1050SM	VM1160SM	VM2550XC	VM2575XC	VM4550XC	VM4550XC (with swing milling head)
	Worktable size	mm	750×420	1000×520	1200×600	1000×520	1100×600	2700×550	2700×700	4500×550	4500×500
Worktable	Max. worktable loading	kg	350	650	800	550	750	800/m	800/m	800/m	800/m
Axis travel	XXY\$Iravel	mm	650/420/500	850/520/560	1100/650/600	720/460/520	850/520/520	2500/500/520	2000/750/750	4500/500/520	4500/500/600 B axis (with swing head) ±100°
	Spindle terminal to worktable	mm	120~620	120~680	140~740	160~680	190~710	250~770	500~1250	250~770	120~720
	Spindle center to column guideway	mm	485	580	690	580	660	660	945	660	714
Rapid travel	Axis rapid travel X/Y/Z	m/min	48/48/48	40/40/36	36/36/30	48/48/48	36/36/30	60/30/30	25/25/25	50/30/30	50/30/30
	Spindle motor power	kW	5.5/7.5[7.5/11]	7.5/11[11/15]	11/15	7.5/11[11/15]	7.5/11[11/15]	7.5/11	15/18.5	7.5/11	15/18.5
Spindle	Max. spindle speed	rpm	12000(direct connection) [15000(direct connection)]	12000(direct connection) [15000(built-in)]	12000(direct connection) [15000(built-in)]	12000(direct connection)	12000(direct connection)	12000(direct connection)	15000(built-in)	12000(direct connection)	14000(built-in)
	Spindle taper	-	7:24 taper NO.40	7:24 taper NO.40	7:24 taper NO.40	7:24 taper NO.40	7:24 taper NO.40	7:24 taper NO.40	7:24 taper NO.40	7:24 taper NO.40	7:24 taper NO.40
	Spindle temperature control	-	oil cooler	oil cooler	oil cooler	oil cooler	oil cooler	oil cooler	oil cooler	oil cooler	oil cooler
	Number of tools	Pc	20(cam type quick change ATC)	24(Variable frequency magazine tool)	24(Variable frequency magazine tool)	24	24	20	24	20	16
	Tool shank	-	BT40	BBT40	BBT40	BBT40	BBT40	BT40	BBT40	BT40	BBT40
Tool magazine	Pull stud	-	MAS403 P30T-1	MAS403 P40T-1	MAS403 P40T-1	MAS403 P40T-1	MAS403 P40T-1	MAS403 P40T-1	MAS403 P40T-1	MAS403 P40T-1	MAS403 P40T-1
	Max. tool dia./length/weight	mm/mm/kg	Ф80/300/8	Ф80/300/8	Ф80/300/8	Ф80/300/8	Ф80/300/8	Ф75/300/8	Φ75/300/8	Ф75/300/8	Ф75/300/8
	Tool change time (T-T)	S	1.6	1.6	1.6	1.8	1.8	1.8	1.8	1.8	1.8
	Drilling(normalized mild steel)	mm	Ф30	Ф40	Ф45	Ф40	Ф40	Ф30	Ф20	Ф30	Ф25
Machining capacity	Tapping(normalized mild steel)	mm	M16	M20	M24	M20	M20	M16	M12	M16	M14
	Milling(normalized mild steel)	cm³/min	150	200	250	200	200	150	80	150	100
	Auto chip conveyer	-	side chip conveyer	Double spiral chip conveyer + side chip conveyer	Double spiral chip conveyer + side chip conveyer	backside located coolant tank [Front side way]	backside located coolant tank [Front side way]	side way	side way	side way	side way
Others	Auto lubrication system	-	oil lubrication	grease lubrication	grease lubrication	grease lubrication	grease lubrication	oil lubrication	oil lubrication	oil lubrication	oil lubrication
	Electrical cabinet air conditioner	-	option	option	option	option	option	option	option	option	option
Accuracy	Positioning accuracy (X/Y/Z)	mm	0.008	0.008	0.008	0.008	0.008	0.045/0.022/0.025	0.042/0.025/0.025	0.080/0.022/0.025	0.080/0.022/0.025
recuracy	Repeatibility accuracy (X/Y/Z)	mm	0.005	0.005	0.005	0.005	0.005	0.030/0.012/0.015	0.020/0.015/0.015	0.050/0.012/0.015	0.050/0.012/0.015
	CNC controller	-	NEWAY FANUC [SIEMENS, Mitsubishi]  NEWAY FANUC [SIEMENS, Mitsubishi]								
	General power	KVA	20	25	35	25	25	45	45	45	45
Others	Air flow (L/min)/ pressure (bar)	-	280/6~8	280/6~8	280/6~8	280/6~8	280/6~8	280/6~8	280/6~8	280/6~8	280/6~8
	Machine weight	kg	3800	5600	7200	5600	6800	8500	11000	12000	12000
	Machine dimension (L×W×H)	mm	2020×2550×2700	3850×2650×3120	4530×2410×3170	2530×2900×2880	2810×3020×3160	5850×3400×2700	5450×3750×3450	8320×4030×2840	8320×4030×2840

#### **Standard Configurations:**

Chip conveyor system suitable for aluminum parts, Cooling system, Chip flushing system, Full enclosure guard, Pneumatic processing unit, Spindle air curtain protection, Air cooling, Air gun, Tri-color light, Servo tool magazine (Rapid tool magazine), High pressure coolant.

#### **Optional Configurations:**

Mitsubishi M80 CNC controller, SIEMENS 828D CNC controller, 4th axis, 5th axis, Column height increase, Coolant through spindle, Special jigs and fixtures, etc.; Dual rear chip conveyor, Roller type chip conveyor, Aluminum scraper type chip conveyor, Magnetic scraper type chip conveyor

[ ]option



#### **Control System**

The combination of powerful system functions and secondary function development greatly improves the easy use of the machine; $the \, secondary \, development \, of \, the \, system \, brings \, convenience \, to \, customers \, regarding \, machine \, use, \, commissioning, \, safety \, alarm \, customers \, regarding \, machine \, use, \, commissioning, \, safety \, alarm \, customers \, regarding \, machine \, use, \, commissioning, \, safety \, alarm \, customers \, regarding \, machine \, use, \, commissioning, \, safety \, alarm \, customers \, regarding \, machine \, use, \, commissioning, \, safety \, alarm \, customers \, regarding \, machine \, use, \, commissioning, \, safety \, alarm \, customers \, regarding \, machine \, use, \, commissioning, \, safety \, alarm \, customers \, regarding \, machine \, use, \, commissioning, \, customers \, regarding \, machine \, use, \, commissioning, \, customers \, regarding \, machine \, use, \, customers \, regarding \, regardi$ elimination, and maintenance.

#### FANUC system function and secondary development content display:

#### 1. Overview of machining information



#### 2. Quick operations for finding workpiece center and setting coordinate system



#### 3. Convenient program transfer



#### 4. System preset function



#### 5. Selection of processing conditions



6. Alarm maintenance messages



7. Built-in common optional functions



8. Complex function guidance operation



#### Some functions need to be implemented in conjunction with system functions:

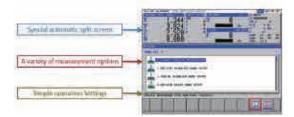
#### 1 High precision, High efficiency, Smart

- $\bullet$  The latest CNC and servo technology is equipped as standard
- Easily optimize parameter Settings



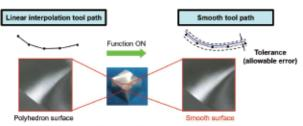
#### 2 Preparation support before processing

Saves the manual calculation steps, simplifying the operation.



#### 3 Smooth Tolerance+ Control (STC+)


- Smooth control of tool path by small segment command
- In die mold machining specified with continuous small segments, high quality machining can be achieved



Better surface quality is achieved with high precision machining program

#### 4 Servo HRV+ Control

- $\bullet$  Optimize current control to improve system response performance
- Use resonance elimination filter to avoid the machine resonance elimination
- Improved ability to suppress external interference by optimizing the speed control



#### SIEMENS system functions and secondary development content display:

#### 1. Function selection



For the commonly used function, customers only need to open the corresponding option when debugging.

#### 2. Tool magazine debugging




It can debug the single step and troubleshoot at this interface in order to monitor some signals of the tool magazine.

#### 3. Alarm setting



Some alarms on the machine can be temporarily shielded to allow for any maintenance work.

#### 4. Machine setting



Some parts of the machine such as lubrication and chip conveyor can be set and adjusted according to specific machining requirements.

#### 1 Fine surface

Fine surface can achieve the highest processing speed while ensuring excellent trajectory accuracy.




#### Three times overload

The main motor and servo motor have three times overload capacity, which can be used for short-time heavy cutting.

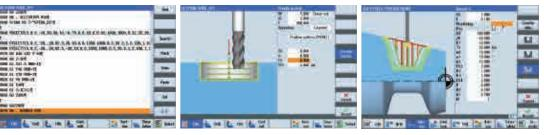








#### 3 Program guide

The machining cycle function significantly increases the productivity and flexibility of high-volume workpiece machining.



#### Neway Quality Control Manufacturing and Measurement







Roundness detection



• Three-coordinate detection





• Laser interferometer accuracy detection • Scraping



Torque wrench



#### **Auto machining lines**

#### VM1260

Workpiece Name: Retarder housing Workpiece Material: Aluminum Industry: Automobile





#### VM1150

Workpiece Name: Radiator Workpiece Material: Aluminum Industry: Automobile





#### VM950

Workpiece Name: Input axis Workpiece Material: 20# steel Industry: Automobile





#### VM740

Workpiece Name: Garden machinery Workpiece Material: Aluminum Industry: Garden





#### VM950

Workpiece Name: Heat exchanger Workpiece Material: ZL104 Industry: Garden








#### **Optional Configurations**

















- 01 Coolant through spindle
- 02 Heightening column
- 03 ZF gear box
- 04 Chain-type tool magazine
- 05 Oil chiller / cabinet air conditioner
- 06 5-axis rotary table
- 07 4th axis
- 06 Grating scale



















- 09 Oil-water separator
- 10 Oil mist collector
- 11 Double back chip conveyor
- 12 Magnetic scrapers chip conveyer
- 13 Auto-door
- 14 Special fixture
- 15 Workpiece measurement
- 16 Tool setter
- 17 Angle head