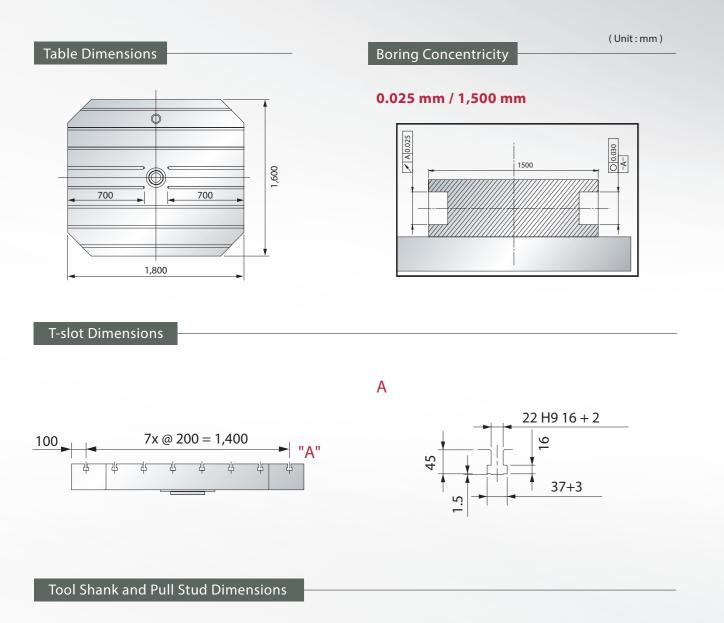
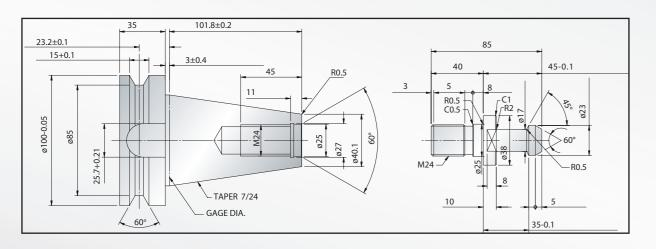
DIMENSIONS



BT50





AWEA MECHANTRONIC CO., LTD.

HEADQUARTERS

629, Suezhetou Section, Kwanpu Rd., Wenshan I
Hsinpu, Hsinchu 305, Taiwan
TEL:+886-3-588-5191
FAX : +886-3-588-5194
Website : www.awea.com

AGENT

CENTRAL TAIWAN SCIENCE PARK BRANCH

15, Keyuan 2nd Rd., Central Taiwan Science Park,

Taichung 407, Taiwan TEL : +886-4-2462-9698


FAX : +886-4-2462-8002 E-mail : sales@awea.com



Copyright 2017 by AWEA Mechantronic Co., Ltd. All right reserved A-BL-EN-201702

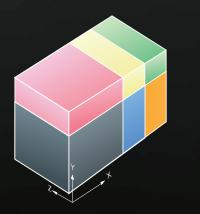


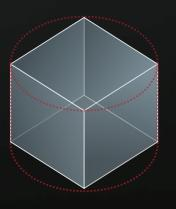
Super Rigid Horizontal Boring Mills



THE ULTIMATE MACHINING POWER

Introducing AWEA with mature manufacturing abilities and advanced technology skills. The BL series combine super rigid structure, heavy duty load capacity rotary table and a high torque spindle (BL-S) or high speed spindle (BL-FM) along with our professional assembly and hand scraping skills. BL series can easily overcome most stringent requirements of not only deep hole boring but high precision mold milling which meet your various needs for today and the future.






Max. parts size (diameter x height) mm

1,600 x 1,800*1

Travel (X x Y x Z) mm

BL-2018 2,000 x 1,800 x 1,300
BL-3018 3,000 x 1,800 x 1,300
BL-4018 4,000 x 1,800 x 1,300
BL-2024 2,000 x 2,400 x 1,300
BL-3024 3,000 x 2,400 x 1,300
BL-4024 4,000 x 2,400 x 1,300

*1 Individual models may vary, please contact AWEA.





With years of innovation and manufacturing experience on horizontal boring mills, combined with the latest machining center technology, to maximize the mechanical performance and the brand image as a professional boring mills manufacturer.

AWEN

- Modular spindle design, BL-S quill type 2-steps gear box spindle continuous torque can be 1,308 N-m ; BL-FM ram type built-in spindle speed up to 8,000 rpm
- Super rigid slew ring bearing providing working table with high rotary accuracy and abundant support for maximum table load capacity up to 15,000 kg.
- Balanced arrangement of tool magazine and headstock on the column to ensure excellent dynamic accuracy



Vertical machining center





Horizontal boring mills

Horizontal boring mills provide better chips removal ability



BL series' precision quality and superior performance are designed to meet aerospace industry, transportation equipment, energy industry large parts machining and mold machining needs.

- Enclosure splash guard as option can avoid chips and coolant splash out of machine to provide safe and clean working environment.
- Standard fully enclosed operator room moves along with column to protect operator against hazard and the ease of use.
- To ensure the machine ultimate performance and high quality, every machines should pass heavy cutting test before shipping.

1.


BL 30185





Super rigid structure

- Through Finite Element Analysis (FEA), light-weighted structure yet optimized design are achieved to ensure best machine rigidity.
- The heavily ribbed bed, column, table, headstock and saddle are all made by "MEEHANITE" casting, a fully annealing process and aging have been implemented to ensure best stability for long term usage.
- High precision and heavy-duty feed system.
- 3 axes are equipped with high precision ball screw which is driven by high torque FANUC α *i* series motor, rapids feed rate can reach up to 12 m/min.
- 3 axes feed system is adopted with full travel support super rigidity linear guide ways to fulfill heavy cutting requirement.
- HEIDENHAIN linear scale with resolution up to 1µm as standard on 3 axes, assuring positioning accuracy at ±0.010 mm / full travel (JIS).



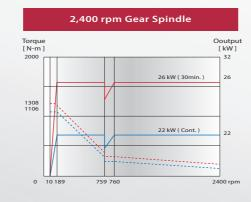
Two augers and caterpillar type chip conveyor as standard to ensure chips removal efficiency and cooling effect.





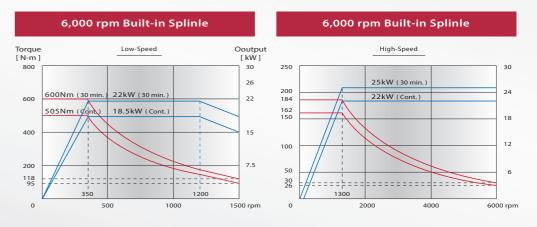
BL-S series QUILL TYPE SPINDLE Parts processing

- Quill diameter Ø120 mm, W-axis travel can extend to 600 mm.
- Max. spindle speed at 2,400 rpm with 2-step gear box which can provide maximum torque output at 1,308 N-m under 189 rpm.
- W-axis feed system combined ball screw with linear guide ways, W-axis extension can be determined according to different kinds of processing requirement.
- All series is equipped with a spindle oil cooler and cooling jacket, the temperature-regulated volume of cooling oil automatically maintain the temperature of bearings, motor, and gears within precisely defined range which effectively reduce the spindle thermal deformation thus achieving higher machining accuracy.



BL-FM series RAM TYPE SPINDLE Mold processing

- Strong ram with cross section at 480 x 470 mm, W-axis travel can extend to 600 mm
- Max. spindle speed at 6,000 rpm (8,000 rpm as option) with built-in spindle which can provide maximum torque output at 600 N-m under 350 rpm.
- W-axis feed system combined ball screw with linear guide ways, W-axis extension can be determined according to different kinds of processing requirement.



HIGH RELIABILITY TOOL EXCHANGE SYSTEM

HIGH PERFORMANCE WORKING TABLE

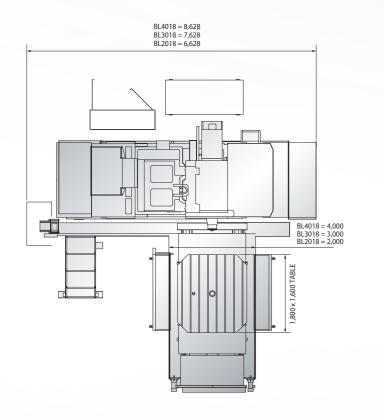


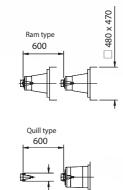
- Standard 40T ATC system, 60 tools magazine as option.
- Max. tool load at 25 kg, maximum tool magazine load at 600 kg which can meet different kinds of boring and milling condition.

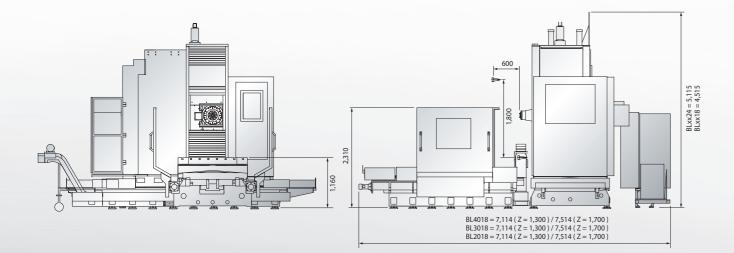
- Working table equipped with super rigid slew ring bearing and fully supported by base along the travel range, providing maximum table load capacity up to 15,000 kg.
- B-axis utilizes a closed loop feedback rotary encoder system achieves indexing resolution at 0.001°. Simultaneously, the disc type holing mechanism provides excellent and stable positioning accuracy.

DIMENSIONS

Machine Dimension







		BL-2018S	BL-3018S	BL-4018S	BL-2018FM	BL-3018FM	BL-4018F	
SPECIFICATIONS								
X-axis travel	mm	2,000	3,000	4,000	2,000	3,000	4,000	
Y-axis travel	mm		1,800			1,800		
Z-axis travel	mm		1,300		1,300			
W-axis travel	mm		600		600			
Distance from spindle nose to table center	mm	885			885			
WORKING TABLE								
Table size (X x Y)	mm		1,600 x 1,800)		1,600 x 1,800		
Table load capacity	kg		15,000		15,000			
SPINDLE								
Boring spindle size	mm	Quill with Ø120			Ram 480 x 470 section			
Spindle motor (cont. / 30 min.)	kW (HP)	22	22 / 26 (30 / 35)		22	2 / 26 (30 / 3	5)	
Spindle speed	rpm	2,400			6,000			
Spindle torque	Nm		1,308			600		
Spindle taper			BT50		BT50			
FEED RATE								
X / Y / Z axes rapid feed rate	mm/min	12,000		12,000				
W-axis rapid feed rate	mm/min	5,000			5,000			
Cutting feed rate	mm/min	1 ~ 5,000		1 ~ 5,000				
TOOL MAGAZINE								
Tool magazine capacity			40T		40T			
Max. tool diameter / adj. pocket empty	mm		Ø125 / Ø250		Ø125 / Ø250			
Max. tool length (from gauge line)	mm	400		400				
Max. tool weight	kg		25		25			
ACCURACY								
Positioning accuracy (JIS B 6338)	mm	± 0.01 / Full Travel			± 0.01 / Full Travel			
Positioning accuracy (VDI 3441) / Full Travel	mm	P= 0.016	P= 0.020	P= 0.025	P= 0.016	P= 0.020	P= 0.025	
Repeatability (JIS B 6338)	mm		± 0.003			± 0.003		
Repeatability (VDI 3441)	mm	Ps= 0.012	Ps= 0.015	Ps= 0.018	Ps= 0.012	Ps= 0.015	Ps= 0.018	
GENERAL								
Power requirement		70 kVA, 220±10%, 3 phase, 50/60 Hz		70 kVA, 220/380~415 ±10%, 3 phase, 50/60 H				
Pneumatic pressure requirement (min.)	kg/cm ²	5 ~ 8 (5)		5 ~ 8 (5)				
Lubrication oil tank capacity	liter	4.6		4.6				
Coolant tank capacity (pump)	liter	400	480	560	400	480	560	
Machine weight	kg	30,000	34,000	38,000	31,000	35,000	39,000	
Machine height	mm	4,515		4,515				

Standard accessories

Spindle cooling system	Twin hydra
X / Y / Z linear scale	Centralized
Hydraulic system (w/o air resource and external pipe)	Coolant sys
Moving stand on X-axis	Caterpillar
Tool box	Stair
Heat exchanger for electrical cabinet	Movable op
Foot switch for tool clamping (at operation side)	📕 Alarm light
RS-232 interface	Operation 8

(Unit:mm)

aulic counter weight balance ed automatic lubricating system system with pump and tank r type chip conveyor and bucket

operation cabinet

& maintenance manual

40 tools magazine (w/o tools)
Recycling lubricating oil collect
Air gun
Foundation bolt kit

0.001° indexing rotary table

MPG remote handwheel

2-piece splash guard

SDECIEICATIONS		BL-2024S	BL-3024S	BL-4024S	BL-2024FM	BL-3024FM	BL-4024F	
SPECIFICATIONS X-axis travel	mm	2,000	3,000	4,000	2,000	3,000	4,000	
Y-axis travel	mm	2,000	2,400	1,000	2,000	2,400	1,000	
Z-axis travel	mm		1,300		1,300			
W-axis travel	mm				600			
Distance from spindle nose to table center	mm			885				
WORKING TABLE								
Table size (X x Y)	mm	1,600 x 1,800 1,600 x 1,80				1,600 x 1,800)	
Table load capacity	kg		15,000			15,000		
SPINDLE		1			<u> </u>			
Boring spindle size	mm	Q	Quill with Ø120 Ram 480 x 470 section			ction		
Spindle motor (cont. / 30 min.)	kW (HP)	22	2 / 26 (30 / 3	5)	22	/ 26 (30 / 3	5)	
Spindle speed	rpm	2,400		6,000				
Spindle torque	Nm		1,308			600		
Spindle taper			BT50			BT50		
FEED RATE								
X / Y / Z axes rapid feed rate	mm/min	12,000		12,000				
W-axis rapid feed rate	mm/min	5,000		5,000				
Cutting feed rate	mm/min	1 ~ 5,000		1 ~ 5,000				
TOOL MAGAZINE								
Tool magazine capacity		40T 40T						
Max. tool diameter / adj. pocket empty	mm	Ø125 / Ø250		Ø125 / Ø250				
Max. tool length (from gauge line)	mm	400		400				
Max. tool weight	kg	25		25				
ACCURACY								
Positioning accuracy (JIS B 6338)	mm	± 0).01 / Full Tra	vel	± 0.01 / Full Travel			
Positioning accuracy (VDI 3441) / Full Travel	mm	P= 0.016	P= 0.020	P= 0.025	P= 0.016	P= 0.020	P= 0.02	
Repeatability (JIS B 6338)	mm		± 0.003			± 0.003		
Repeatability (VDI 3441)	mm	Ps= 0.012	Ps= 0.015	Ps= 0.018	Ps= 0.012	Ps= 0.015	Ps= 0.01	
GENERAL								
Power requirement		70 kVA, 220±10%, 3 phase, 50/60 Hz		70 kVA, 220/380~415 ±10%, 3 phase, 50/60				
Pneumatic pressure requirement (min.)	kg/cm ²	5 ~ 8 (5)		5 ~ 8 (5)				
Lubrication oil tank capacity	liter	4.6		4.6				
Coolant tank capacity (pump)	liter	400	480	560	400	480	560	
Machine weight	kg	31,500	35,500	39,500	32,500	36,500	40,500	
Machine height	mm		5,115	,115 5,115				

Optional accessories

Fully splash guard

8,000 rpm built-in spindle (FM)

Coolant through spindle (with coolant tank)

60 tools magazine

- Y-axis travel extend to 2,400 mm
- Z-axis travel extend to 1,700 mm
- Additional table for high table load capacity
- Air conditioner for electrical cabinet

Specifications are subject to change without notice.

15