#### **TECHNICAL DATA**

Description		Unit	MC	U
·	ADVANCED GANTRY DESIGN		Table ø600	Table ø500x420
HIGH DYNAMIC TABLE	Rotary table top diameter	mm	ø600	ø500x420
	Tilting axis A	degree	±120	
	Rotary axis C	degree	360	
	T-slots ( number x width x pitch )	mm	7 x 14 x 75	5 x 14 x 75
	Max. table load	kg	600	
LINEAR TRAVEL	X axis	mm	600	
	Y axis	mm	600	
	Z axis	mm	500	
IN-LINE SPINDLE	Spindle taper		ISO40	
	Spindle speed	rpm	15000	
	Motor output	kW	25/35	
	Motor torque	Nm	134/239	
	Spindle nose to rotary table clamping surface	mm	135~635	
	Spindle taper		HSK-A63	
DI III T IN ODINIDI E	Motor output	kW	20/25	
BUILT-IN SPINDLE	Motor torque	Nm	32/40	
	Spindle speed	rpm	18000(std.) / 24000(opt.)	
	Spindle nose to rotary table	mm	175~675	
	ATC type		Carousel type	Chain type
	Magazine capacity		24(std.)	32/48/60(opt.)
	Tool shank		HSK A63/BT/DIN/CAT40	
	Max. tool length	mm	300	
TOOL MAGAZINE	Max. tool diameter	mm	78	
	Max. tool diameter with adjacent station empty	mm	120	
	Max. tool weight	kg	7	7
	Max. loading weight	kg	120	160/240/300
	Tool changing time(T-T)	sec	1.51(50Hz) 1.25(60Hz)	1.94(50Hz) 1.64(60Hz)
FEED RATE	X/Y/Z axes rapid feed	m/min	36/36/36	
	A axis max. speed	rpm	16.6	
	C axis max. speed	rpm	90	
ACCURACY	Positioning accuracy	mm	0.005	
	Repeatability	mm	±0.0025	
	Length	mm	3015	
	Width	mm	5050	
MACHINE DATA	Height	mm	3000	
	Floor space	mm	4000x4500	
	Weight	kg	9000	

<sup>\*</sup>Specifications are subject to change without notice.

#### Optional accessories NA: No available Standard accessories

Description	MCU 4+1	MCU-5X	
Linear scales in X,Y and Z axis	0	•	
Rotary scales in A and C axis	•	•	
DCM: Dynamic Collision Monitoring	NA	•	
Kinematics	0	0	
Preparation for 3xHydraulic + 1xPnematic port	•	•	
20 bar coolant through spindle	•	•	
Chip conveyor and oil skimmer	•	•	
Separate type tank with paper filter	0	0	
Oil Mist Collector	0	0	
Overhead roof	0	0	
Automatic roof	NA	0	
Laser tool measurement integrated in table	0	0	
Mechanical detachable tool setter	0	NA	
20/70 bar CTS with separate tank and paper filter	0	0	
TSC: Thermal Spindle Compensation	•	•	



**Tim Walker** M: 0419 963 636 T: 08 9445 0700 tim@ronmack.com.au www.ronmack.com.au



#### **MICROCUT EUROPE**

Ulica hrvatskih branitelja 3 10430 Samobor CROATIA Tel. +385 1 3141 515 Fax. +385 1 3141 516 info@microcut-europe.eu



www.microcut-europe.eu

# MICROCUT











# MCU series

#### **Gantry Type 5-Axis Machining Center**

Brand New Design with Upgrade Performance brings high precision and high-speed 5-Axis machining

CU is designed for complex and multi surface contour machining. The series has working capacity ideal for medium-size workpiece and offers superior performance in all aspects of milling - consistency, accuracy, and power, therefore serving as a critical asset to all industries. The upgraded gantry type design presents compact structure with maximum working area reserved.




#### **TABLE OPTION**

Ø600mm




Ø500x420mm



#### **Gantry structure**

The gantry structure offers the best accuracy and rigidity for a 5-axis vertical machining center, allowing high-speed cutting process in complex parts with various materials.




- Spindle moves in linear axis XYZ, ensuring better machining rigidity
- Gantry moves fully supported in all Y-axis travel, for the best accuracy
- All body made of highquality Meehanite casting, providing optimal damping of machining vibrations and homogeneous thermal behavior
- Excellent accessibility to working area

2

# **Table**

# **Driving system**





C-axis with torque motor ensures maximum speed and lifetime accuracy


High-repeatability in 4+1x operation

**Endure excellent rigidity** for roughing operations

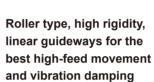
A-axis with worm gear for high-torque in tilting operations

with maximum table load

Allow best accuracy



**Direct driven servomotors** (no belts/gears) endure best dynamic and minimal elasticity in the driving system



Pre-loaded double-nut ballscrews minimize backlash and allow highfeed movements (36 m/min)

# **Accuracy**

#### Linear axes

0.1um resolution absolute linear scales in XYZ axes to compensate the ballscrew thermal growth and ensure the best 3X accuracy

#### Rotary axes

±0.5" accuracy absolute rotary scale feedback for the best rotary axes accuracy

Linear-Rotary axes relative positioning CNC embedded compensation functions like Kinematics (Heidenhain), Kinematic chain (Siemens) and Tilted working plane indexing (Fanuc)

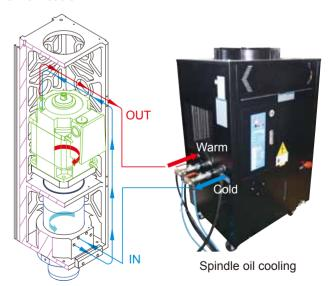






# Thermal stability

The heat generated by the spindle motor, the spindle cartridge, and the C-axis torque motor is dissipated by a main cooler



Thermal reduction Design

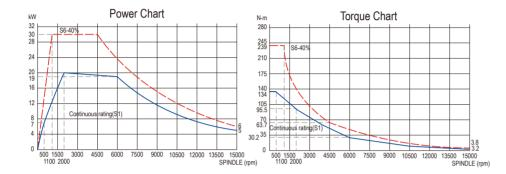
# **Spindle**

# **Chip management**

#### • High-torque in-line spindle (#40)

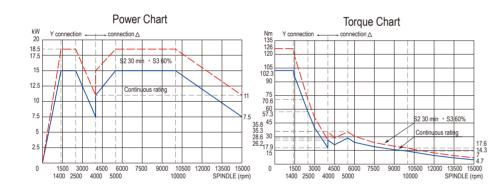
HEIDENHAIN or SIEMENS control

- Double winding motor
- Water-cooled
- 15.000 rpm max speed
- 239 Nm at S6(40%)
- 35 kW at 1280 rpm



FANUC control

- Double winding motor
- Air-cooled
- 15.000 rpm max speed
- Please introduce the data of our alpha T15 motor we use for Fanuc (add the drawing too....

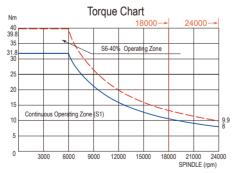


#### • High-speed built-in spindle (HSK-A63)

18000 rpm 24000 rpm

- Single winding motor
- Water-cooled
- 40 Nm at S6(40%)
- 25 kW at 6000 rpm






#### Standard equipment

- Chain-type chip conveyor with chip bucket.
- · Oil skimmer.
- Built-in 20 bar through spindle coolant pump.

Coolant shower, coolant & air spindle nozzle are built for a better chip management








# **Tool management**





#### Tool accessibility

Tools are accessible from the left side of the machine if 48 or 60 tool magazine is chosen

Tools can be easily changed during automatic operation, to avoid idle times between up cutting time

# **Premium equipment**

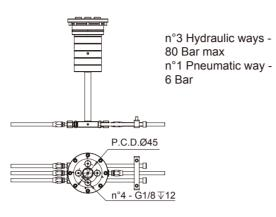
# **Ergonomy and Maintenance**

#### Standard

Integrated preparation for 3xhydraulic (80bar) and 1xpneumatic (6 bar) ports. Clamping and unclamping functions by softkeys in the control panel and/or by

Simplifies 5X workpiece clamping.






#### Optional equipment

Separate type cooling unit including:

- Through spindle 20 bar centrifugal pump or...
- Through spindle 70 bar screw type pump with stepless programmable pressure
- · Paper filter · Oil skimmer · Coolant chiller

Recommended for high aluminum or cast iron material cutting



Separate type laser tool setter




Table-mounted laser tool setter

Laser tool measurement installed for highest accuracy.

- \* Non-contact laser tool setter with separated transmission and receiver
- \* Table-mounted laser tool setter

Accurate tool measurement in length, radius and shape

In-process tool measurement at working conditions (spindle running at thermal stable conditions)

#### Mechanical tool setter removable. Used for:

Accurate tool measurement in length, radius and shape

The tool setter is placed when tool setting and removed to avoid interferences during machining



#### Overhead roof type

Easy loading and unloading of heavy and bulky workpieces by over-head crane



Large front door opening

preparation and supervision



#### Automatic roof type

Convenient to open ceiling working area automatically



All consumables are located in the same area for easier maintenance activities. Electrical cabinet comes std with air conditioning system.







Comfortable access to work area for workpiece

## **Controller versions and Panel**

### **Dimensions and Interference**

**5X** 



#### Heidenhain TNC 640

Controller with Standard:

- Kinematics Opt
- Tool center point management
- Tilted working plane
- Dynamic Collision Monitoring: DCM

Perfect for 5X operation



#### Siemens 840D sl Controller

with Standard:

- Kinematics chain
- 5X transformation with tool orientation
- Swivel the coordinate system
- Collision avoidance

Perfect for 5X operation

# Tarsdromer (Cyton) 20/70 bar (C

4+1 or 3+2 X



#### Siemens 828D Controller

with Standard:

- Kinematics chain
- 5X transformation with tool orientation
- Swivel the coordinate system

Cost-effective for 4+1X operation



#### Fanuc 0iM Controller

with Standard:

- •Manual Guide i
- •Tilted working plane indexing

Cost-effective for 4+1X operation

#### Flexible controller selection



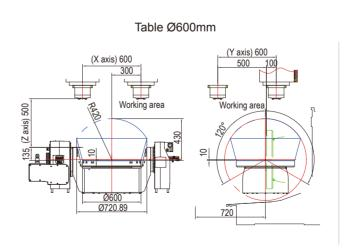
Pending panel

Best ergonomy for longlasting CNC operations at the machine



Swivelling panel Best for space requirement

# Table Ø600mm/Table Ø500x420mm ### Property of the control of the



ø600mm

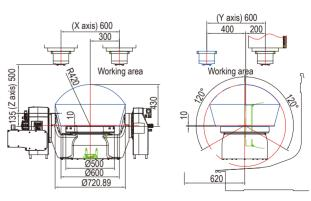


Table Ø500x420mm

ø500mm

9